



### **TEST REPORT**

**Report No.**: E4545.01-801-44

### Rendered to:

### GLASSCRAFT DOOR COMPANY Houston, Texas

**PRODUCT TYPE**: Inswing and Outswing 8'0" Single Fiberglass Door with Speak Easy SERIES/MODEL: 8'0" Single Fiberglass Door with Speak Easy In-Swing (Specimen #1) Out-Swing (Specimen #2)

	Summary of Results		
Title	Test Specimen #1	Test Specimen #2	
Design Pressure	±2400 Pa (±50.14 psf)	±2400 Pa (±50.14 psf)	
Uniform Load Structural Test Pressure	±3600 Pa (±75.19 psf)	±3600 Pa (±75.19 psf)	



ale Hulskar P.E.

2015.08.12 15:55:36 -05'00'



2 h mas

2015.08.12 11:27:18 -07'00'

Reference must be made to Report No. E4545.01-801-44, dated 07/01/15 for complete test specimen description and detailed test results.





Page 1 of 7

**1.0 Report Issued To**: Glasscraft Door Company

2002 Brittmoore Street Houston, Texas 77043

**2.0 Test Laboratory**: Intertek-ATI

1909 10<sup>th</sup> Street Plano, Texas 75074 (469) 814-0687

### 3.0 Project Summary:

- **3.1 Product Type**: In-Swing and Out-Swing 8'0" Fiberglass Door with Speak Easy
- **3.2 Series/Model**: 8'0" Fiberglass Door with Speak Easy (Inswing is specimen #1, Outswing is specimen #2)
- **3.3 Compliance Statement**: Results obtained are tested values and were secured by using the designated test method(s). Test specimen description and results are reported herein.
- **3.4 Test Dates**: 01/22/2015 03/15/2015
- **3.5 Test Record Retention End Date**: All test records for this report will be retained until March 15, 2019.
- **3.6 Test Location**: Architectural Testing, Inc. test facility in Southlake, Texas.
- **3.7 Test Sample Source**: The test specimens were provided by the client. Representative samples of the test specimens will be retained by Architectural Testing for a minimum of four years from the test completion date.
- **3.8 Drawing Reference**: The test specimen drawings have been reviewed by Architectural Testing and are representative of the test specimen(s) reported herein. Test specimen construction was verified by Architectural Testing per the drawings located in Appendix A. Any deviations are documented herein or on the drawings.

### 3.9 List of Official Observers:

Name Company
Clint Barnett Intertek-ATI





Page 2 of 7

### 4.0 Test Method(s):

ASTM E 330-02, Test Method for Structural Performance of Exterior Windows, Curtain Walls and Doors by Uniform Static Air Pressure Difference.

### **5.0 Test Specimen Description:**

### 5.1 Product Sizes:

Test Specimens #1 and #2:

1 cst bpccimei	rest specimens "rana "2.					
Overall Area:	Width millimeters inches		Height			
2.4 m <sup>2</sup> (25.52 ft <sup>2</sup> )			millimeters	inches		
Overall size	953	37-1/2	2489	98		
Leaf	914	36	2438	96		

### The following descriptions apply to all specimens.

### **5.2 Frame Construction:**

Frame Member	Material	Description	
Head and jambs Wood		1-1/4" x 4-5/8" cross section	
Threshold	Aluminum-clad vinyl composite with extruded vinyl trim	6" wide with slope towards exterior.	

	Joinery Type	Detail	
All corners	Screwed partial rabbet	Secured with four #9 x 3" wood screws	

### **5.3 Panel Construction:**

Frame Member Material		Description	
All members	Fiberglass	Fiberglass panels filled with foam	

	Joinery Type	Detail	
All corners	Glued	Panels were backed with foam	





Page 3 of 7

### 5.0 Test Specimen Description: (Continued)

### **5.4 Weatherstripping:**

Description	Quantity	Location
U-shaped foam-filled vinyl gasket with kerf insert	1 Row	Shoulder of the jambs and header
Five fin rubber door sweep	1 Row	Threshold face of leaf

**5.5 Glazing**: No conclusions of any kind regarding the adequacy or inadequacy of the glass in any glazed test specimen(s) can be made.

Glass Type	Spacer Type	Interior Lite	Exterior Lite	Glazing Method
1" IG	1/2" Aluminum box	1/8" Annealed	1/8" Annealed- 0.09" PVB Inerlayer- 1/8" Annealed	Exterior wet glazed

Location Quantity		Dayligh	Glass Bite	
Location	Quantity	millimeters	inches	Glass bite
Speakeasy	1	152 x 292	6 x 11-1/2	1/2"

**5.6 Drainage**: Sloped threshold was utilized.

### 5.7 Hardware:

Description	Quantity	Location		
Door hinge 4		12" and 28" from bottom; 9" and 34-1/2" from top;		
Door ninge		attached with two #9 x 3" and two #9 x 1" wood screws		
		Inserted into lock stile of operable leaf, secured with		
2 point lock set	1	nine #8 x 3" wood screws at 7-3/8", 14-1/4", 17-9/16",		
3 point lock set 1		26-5/16", 45-13/16", 55-13/16", 62-3/16", 65-7/16"		
		and 72-3/4" from bottom		
Strike plate	4	On lock jamb in line with 3 point lock and dead bolt;		
Strike plate	4	secured with two #9 x 3" wood screws each		
Latch	1 per leaf	Centered on speak easy lock stile		
Keeper	1 per leaf	In line with latch, on speak easy frame		
Hinge	2 per leaf	3" from top and bottom of speak easy		





Page 4 of 7

**5.8 Reinforcement**: No reinforcement was utilized.

**5.9 Screen Construction**: No screen was utilized.

### **6.0 Installation**:

The specimen was installed into a Spruce-Pine-Fir wood buck. The rough opening allowed for a 1/2" shim space.

Location	Anchor Description	Anchor Location
Jambs	#9 x 3" wood screws	12" from corners and center; through top and bottom mounting holes of hinges
Head and threshold	#9 x 3" wood screws	4" from corners, 12" on center thereafter





Page 5 of 7

**7.0 Test Results**: The temperature during testing was 26.7°C (80°F). The results are tabulated as follows:

**Test Specimen #1:** Inswing

rese specimen with mawing			
Title of Test	Results	Allowed	Note
Uniform Load Deflection,			
per ASTM E 330			
taken at leaf lock edge			
+2400 Pa (+50.13 psf)	3 mm (0.13")		
-2400 Pa (-50.13 psf)	1 mm (0.02")	Report Only	1, 2
Uniform Load Structural,			
per ASTM E 330			
taken at leaf lock edge			
+3600 Pa (+75.19 psf)	1 mm (0.02")	10 mm (0.38") max.	
-3600 Pa (-75.19 psf)	1 mm (0.02")	10 mm (0.38") max.	1, 2

Test Specimen #2: Outswing

rest specimen #2. Outswing											
Title of Test	Results	Allowed	Note								
Uniform Load Deflection,											
per ASTM E 330											
taken at leaf lock edge											
+2400 Pa (+50.13 psf)	1 mm (0.02")										
-2400 Pa (-50.13 psf)	4 mm (0.16")	Report Only	1, 2								
Uniform Load Structural,											
per ASTM E 330											
taken at leaf lock edge											
+3600 Pa (+75.19 psf)	< 1 mm (0.01")	10 mm (0.38") max.									
-3600 Pa (-75.19 psf)	< 1 mm (0.01")	10 mm (0.38") max.	1, 2								





Page 6 of 7

### 7.0 Test Results: (Continued)

**General Note**: All testing was performed in accordance with the referenced standard(s).

Note 1: Loads were held for 10 seconds.

Note 2: Tape and film were used to seal against air leakage during structural testing. In our opinion, the tape and film did not influence the results of the test.

Architectural Testing will service this report for the entire test record retention period. Test records that are retained such as detailed drawings, datasheets, representative samples of test specimens, or other pertinent project documentation will be retained by Architectural Testing, Inc. for the entire test record retention period.

This report does not constitute certification of this product nor an opinion or endorsement by this laboratory. It is the exclusive property of the client so named herein and relates only to the specimen(s) tested. This report may not be reproduced, except in full, without the written approval of Architectural Testing, Inc.

For ARCHITECTURAL TESTING, Inc.

**Clint Barnett** Technician

John H. Waskow, P.E.

Director - Regional Operations

Digitally Signed by: Tyler Westerling

Tyler Westerling, P.E. Senior Project Engineer

CB/JW: hd

Attachments (pages): This report is complete only when all attachments listed are included.

Appendix-A: Drawings (12)





Test Report No.: E4545.01-801-44

Report Date: 07/01/15 Page 7 of 7

### **Revision Log**

<u>Rev. #</u>	<u>Date</u>	Page(s)	Revision(s)
1	07/24/15	4	Changed frame material to fiberglass
2	08/10/15	Cover Page	Added second P.E. Seal
2	08/10/15	6	Added third signature.



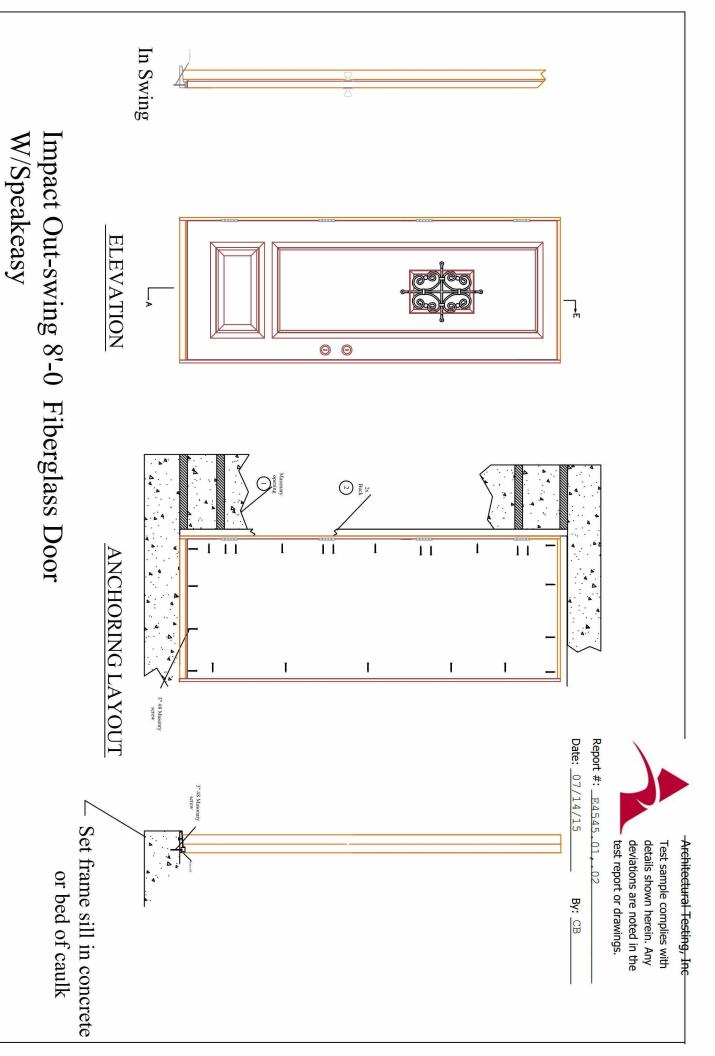


Test Report No.: E4545.01-801-44

Report Date: 07/01/15

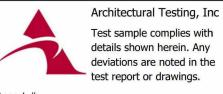
### Appendix A

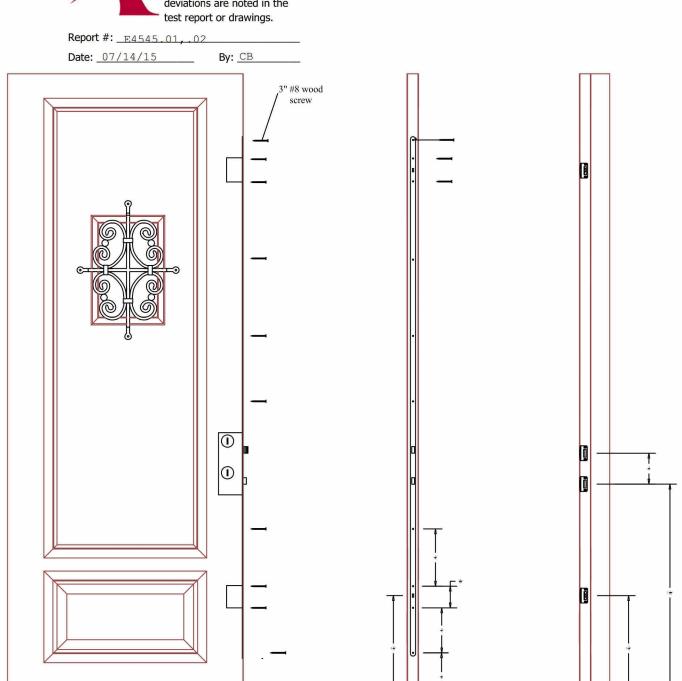
### **Drawings**



Inside View / Out swing

Glass\*Craft

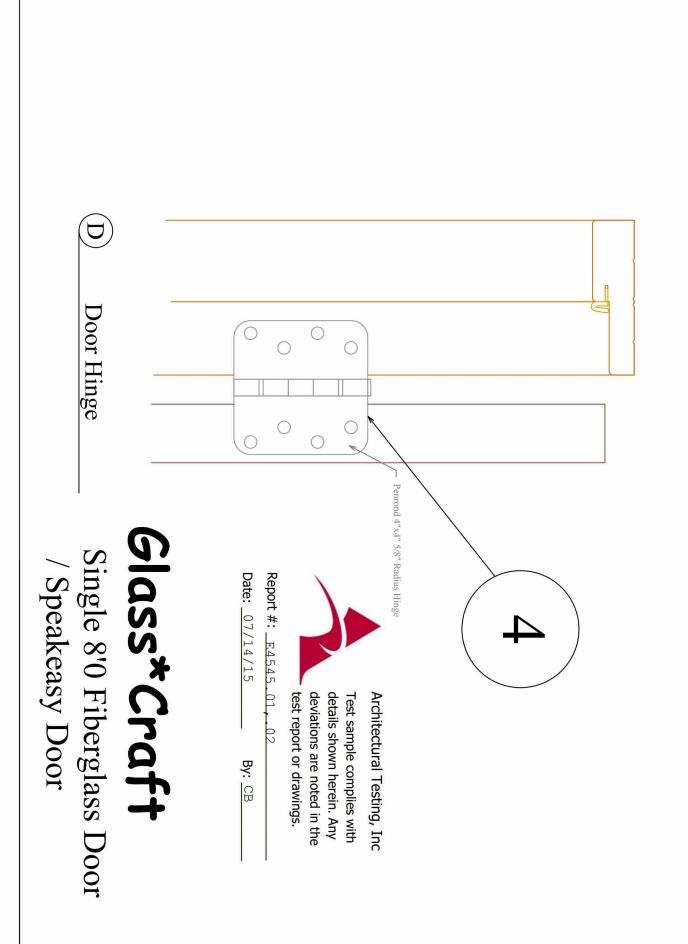


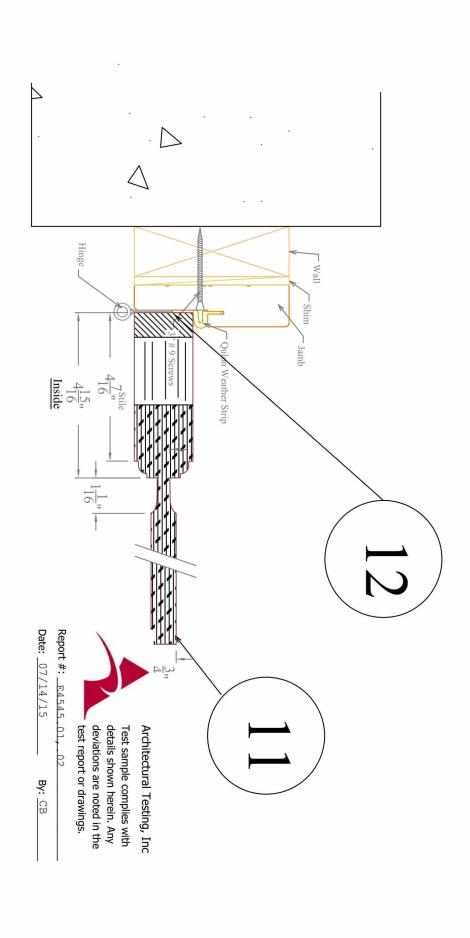


Three point lock set screw location and strike plate

### Glass\*Craft

Impact Fiberglass Glazed Doors

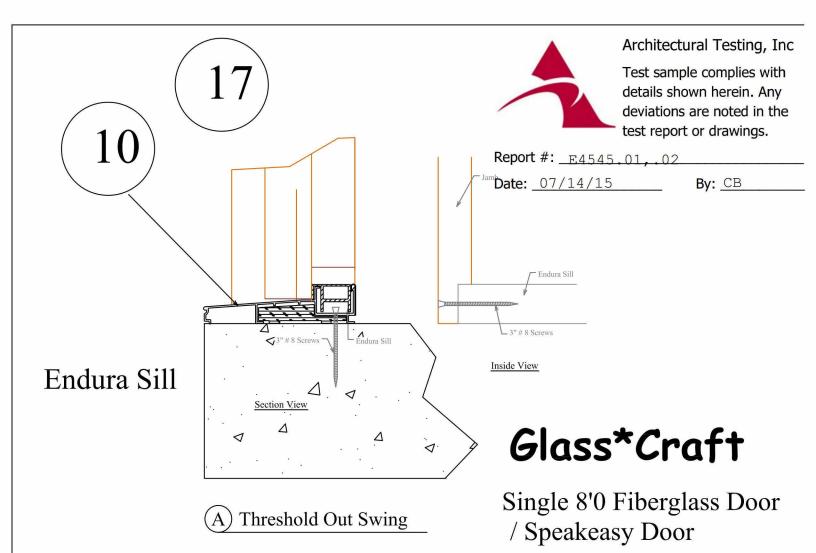




## Glass\*Craft

 $\Box$ 

Single 8'0 Fiberglass Door / Speakeasy Door



### Install Outside Housing

MOTE: Do not install adapter ring if using 1%" (38 mm) hole.

- FOR F360/F360: Ensure pin is positioned to side through correct backs et alot in deadbolt.
- b. Insert housing through escutcheon and adapter ring and into door. Driver bar should side under deadboit.

### Instalación del alojamiento exterior.

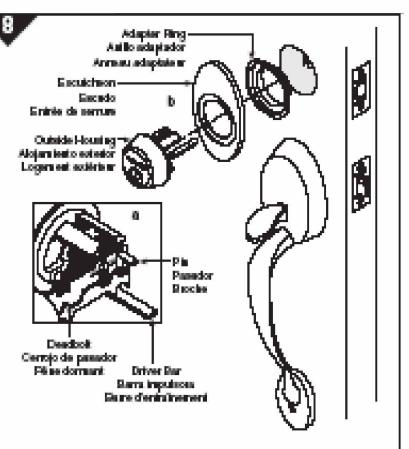
MOTA: Si se usa un agujero de 35 mm no se instala un anillo adaptador.

- BARA LOS MODELOS F350/F352: Se debe verificar que el passador está colocado de manera que se desfice a través de la nanua en el passado que corresponda a la distancia correcta del borde de la puerta al centro de la bocallave.
- b. Introducir el alojamiento en la puerta, a través del escudo y del anil lo adaptador. La barra impulsora debe destinares debajo del pasado.

### Installation du logement extérieur

REMARQUE: Ne pas installer l'anneau adaptateur si le trou. 35 mm est utilisé.


- n. POUR les modéles F350/F352: S'assurer que la broche est placée de sorte à glasser dans la fente d'écartement correct du père dormant.
- b. Inserer le logement par l'entré e de serrure et l'anneau adaptateur et dans la porte. La baire d'entraînement doit glisser sous le pêrie dormant.

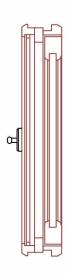




Report #: <u>E4545.01,.02</u>

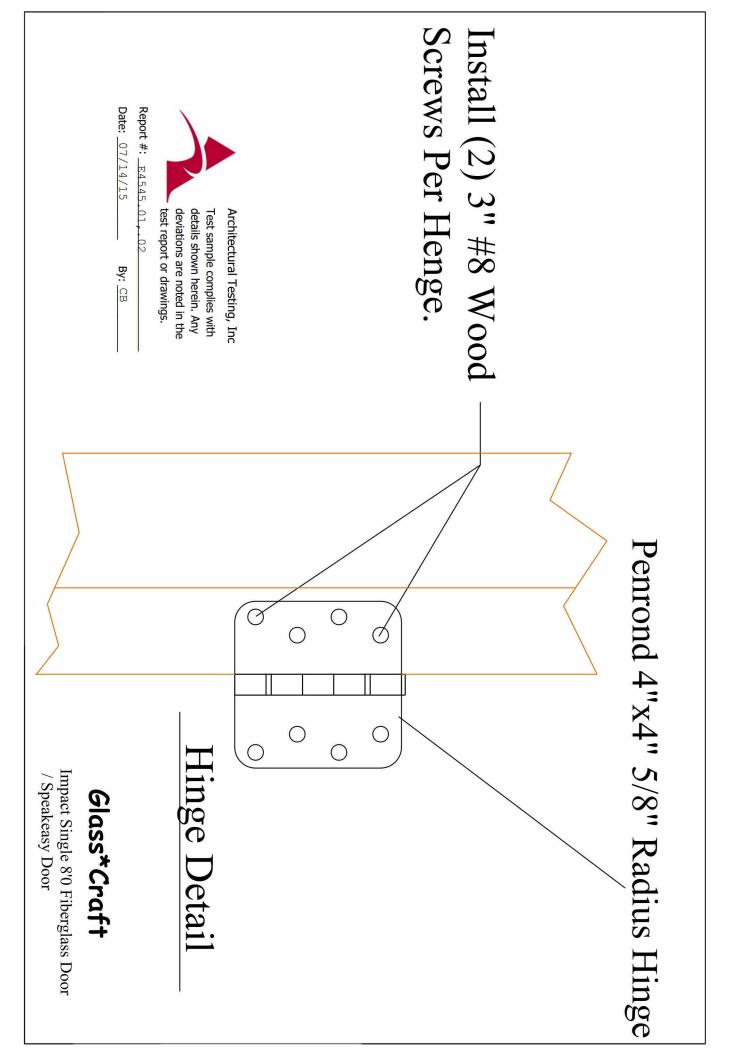
Date: 07/14/15 By: CB





Speakeasy

### Glass\*Craft



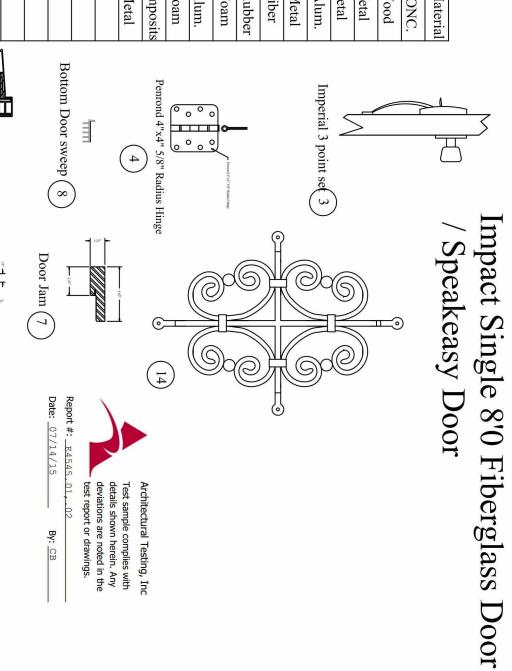
## List of Material

				14	12	11	10	9	8	7	6	5	4	ယ	2	1	Item#	
				Impact speakeasy grill	Stile	Door Fill	Endura Sill ZAIL 5866 / O/S	weather strip	Bottom Door sweep	Door Jam	3" #9 Wood screw	Endura Sill ZAIL 5866 / I/S	Penrond 4"x4" 5/8" Radius Hinge	Imperial 3 point lock set	2x Buck	Masonry	Discription	
				Metal	Composits	Foam	Alum.	Foam	Rubber	Fiber	Metal	Alum.	Metal	Metal	Wood	CONC.	Material	

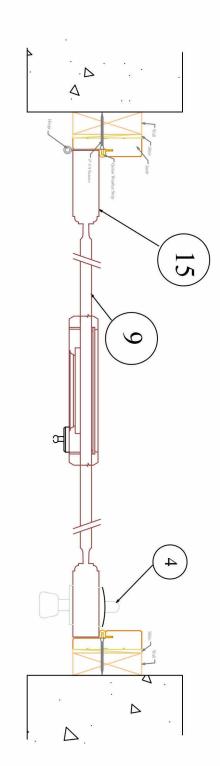
Endura Sill (10) ZAIL 5866 / I/S

weather strip (9)

Glass\*Craft



### Exterior



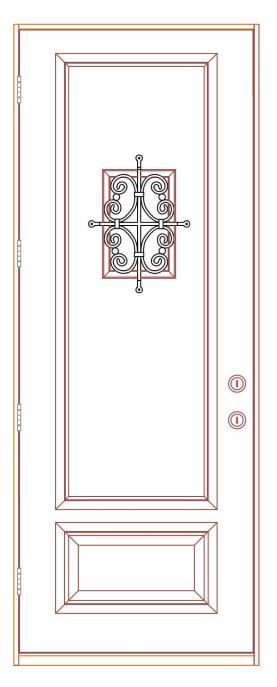


Date: 07/14/15

Interior

Horizontal Cross Section

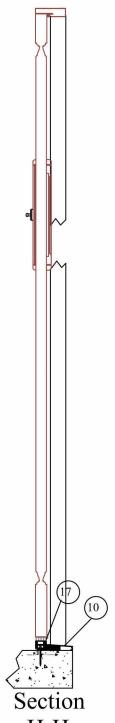
# Impact Single 8'0 Fiberglass D&dass\*Craft / Speakeasy Door





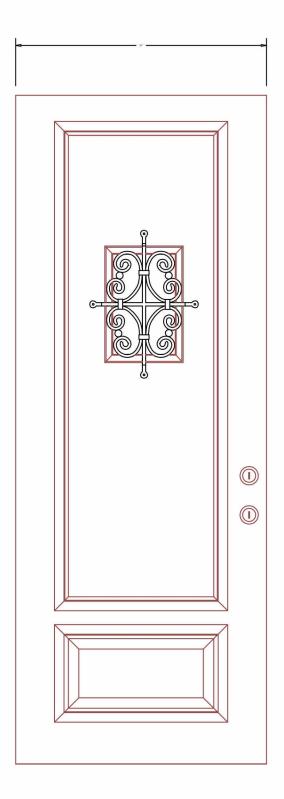
Report #: <u>E4545.01,.02</u>

Date: 07/14/15 By: CB



Glass\*Craft

Impact Single 8'0 Fiberglass Door / Speakeasy Door





Architectural Testing, Inc

Test sample complies with details shown herein. Any deviations are noted in the test report or drawings.

Report #: E4545.01,.02

Date: \_07/14/15\_\_\_\_

By: CB

### Glass\*Craft

ImpactSingle 8'0 Impact Fiberglass Door / Speakeasy Door

