

PERFORMANCE TEST REPORT

Rendered to:

GLASSCRAFT DOOR COMPANY

SERIES/MODEL: Mahogany Entry Door PRODUCT TYPE: 6' x 8' Double Outswing Hardwood TDL Door with Half Circle TDL Transom

				-
Title	Summa	ry of Results		
Uniform Load Deflection	+44.24 p	osf / -55.72 psf		
Uniform Load Structural Test Pressure		+61.94 p	osf / -83.58 psf	
eport contains in its entirety: Cover Page: 1 page Report Body: 6 pages Drawings: 14 pages	JOHN H. WASH 78232 9STEN	SOW J	No. 706 ** ** ** ** ** ** ** ** **	

This report contains in its entirety:

Texas Firm F-11869

2010.07.21 11:25:34 -05'00'

2010.07.21 13:01:18 -04'00'

Reference should be made to Architectural Testing, Inc. Report No. 81838.01-801-44 for complete test specimen description and data.

> 2865 Market Loop, Suite B Southlake, Texas 76092 phone: 817-410-7202 fax: 817-424-8463 www.archtest.com



PERFORMANCE TEST REPORT

Rendered to:

GLASSCRAFT DOOR COMPANY 2002 Brittmoore Road Houston, Texas 77043-2209

Report No.: 81838.01-801-44 Revision 3: 07/21/10 Test Date: 04/30/08

Report Date: 06/20/08

**Record Retention End Date: 04/30/12

Project Summary: Architectural Testing, Inc. was contracted by GlassCraft Door Company to perform testing on a Series/Model Mahogany Entry Door, 6' x 8' double outswing hardwood TDL door with half circle TDL transom. Test specimen description and results are reported herein.

Test Method: The test specimen was evaluated in accordance with:

ASTM E 330-02, Test Method for Structural Performance of Exterior Windows, Curtain Walls and Doors by Uniform Static Air Pressure Difference

Test Specimen Description:

Series/Model: Mahogany Entry Door

Product Type: 6' x 8' Double Outswing Hardwood TDL Door with Half Circle TDL

Transom

Overall Area: 80.78 ft²

Door Description

Overall Size: 74-1/8" wide by 137-3/4" high

Leaf Size (Active): 36" wide by 96" high

Leaf Size (Inactive): 35-7/8" wide by 96" high plus astragal

Glass Size: 11" wide by 20" high

www.archtest.com

81838.01-801-44 Page 2 of 6

Revision 3: 07/21/10

Test Specimen Description: (Continued)

Door Description (Continued)

Glazing Type: Six sealed insulating glass units comprised of one piece of 1/8" thick tempered glass at the exterior and one piece of 1/8" thick tempered glass at the interior. The sheets were separated by a 1/2" aluminum spacer system providing a 3/4" overall thickness.

Glazing Details: Interior glazed with double-sided butyl tape and a wood glazing bead secured by 1" x 0.040" x 0.050" rectangular shank 0.050" x 0.080" head brad nails (18 gauge brad nail) 1" from each corner and on 6" spacing thereafter.

Weatherstripping: One five finger vinyl sweep at the bottom of the door leaf. One row of custom shaped foam-filled vinyl weatherstrip at the head and jambs.

Frame Construction: The door frame was constructed of 4-5/8" by 1-1/4" hardwood head and jambs, a 3-1/4" by 1-3/8" hardwood T-astragal and included an adjustable extruded aluminum and composite threshold. The head and jambs were kerfed to accept the weatherstripping. The corners were coped and butted and secured with two #8 x 1-1/2" and five #8 x 3" screws at the threshold; and four #8 x 1-1/2" and two #8 x 3" screws at the head. The astragal was attached to the inactive panel with sixteen 2" x 0.040" x 0.050" rectangular shank 0.050" x 0.080" head brad nails located 1" from each end and on 8" spacing.

Leaf Construction: The door leaf was constructed of 1-3/4" thick hardwood and utilized a glued cove and bead joint, reinforced with 1/2" diameter by 4-1/2" long wood dowels. Two dowels were located at the top and middle rail to stile joint, and four dowels were located at the bottom rail to stile joint.

Hardware: One Schlage F-300 Series single-point lockset 36" on center from bottom of the leaf and a Schlage deadbolt located 41-5/8" on center from the bottom of the leaf. Two metal strike plates located in the astragal secured with two #8 x 2-1/2" flat head screws. Four 4" butt type hinges fastened to each leaf with four #8 x 3" screws. Each hinge was secured to the jamb with two #8 x 3" screws and two #8 x 1" flat head screws. The hinges were located at 9-1/8", 34-1/2", 59-1/2" and 84-3/4" on center from the top of the jamb. Surface bolts were attached to the top and bottom of each leaf with four #10 x 1" flat head machine screws with a 1-1/2" long blind nut. Strike plates for the surface bolts were attached to the head jamb with two #10 x 2" screws and to the threshold with two #10 x 3" sheet metal screws.

Drainage: Sloped sill

Installation: The jambs were secured to a #2 Yellow Pine 2x12 test buck with two #8 x 3" screws at each hinge (16 total). The unit was secured through the jambs with #8 x 3" screws located 2" from the bottom of each jamb and on 12" centers thereafter.

81838.01-801-44 Page 3 of 6

Revision 3: 07/21/10

Test Specimen Description: (Continued)

Transom Description

Overall Size: 74-1/8" wide by 37-5/8" high

Panel Size: 72-3/8" wide by 36" high

Glass Size: 67-3/4" wide by 31-3/8" high

Glazing Type: Twelve sealed insulating glass units comprised of one sheet of 1/8" thick tempered glass at the exterior and one sheet of 1/8" thick tempered glass at the interior. The sheets were separated by a 1/2" aluminum spacer system providing a 3/4" overall thickness.

Glazing Details: Interior glazed with double-sided butyl tape and a wood glazing bead fastened with 1" x 0.040" x 0.050" rectangular shank 0.050" x 0.080" head brad nails (18 gauge brad nail) 1" from each corner and on 6" spacing. The lites were arranged in a radial pattern.

Weatherstripping: No weatherstripping was utilized.

Frame Construction: The frame was constructed of 4-1/2" by 3/4" hardwood. The corners were secured with two #8 x 3" wood screws.

Panel Construction: The panel was constructed of 1-3/4" thick laminated hardwood and utilized a glued cove and bead joint. Two #8 x 3" screws were located at each stile to rail joint. The panel was secured to the transom frame with seven #8 x 3" screws located 3" from each corner and on 18" spacing around the arch, three #8 x 3" screws located 3" from each corner and in the center across the sill and 1/2" quarter round trim fastened by 1-1/4" x 0.040" x 0.050" rectangular shank 0.050" x 0.080" head brad nails (18 gauge brad nail) 1" from each corner and on 6" spacing. The transom was attached to the head jamb of the door with six #8 x 1-1/2" screws, one 3" from each corner of the head/sill and on 13" spacing across the head/sill.

Installation: The jambs were secured to a #2 Yellow Pine test buck with seven #8 x 3" wood screws, one 3" from each corner and on 16" spacing around the arch.



81838.01-801-44 Page 4 of 6

Revision 3: 07/21/10

Test Results: The temperature during testing was 84°F. The results are tabulated as follows:

Test Method	<u>Title of Test</u>	Results
ASTM E 330	Uniform Load Deflection (Deflections reported were taken on the astrag (Loads were held for 10 seconds) 44.24 psf (positive) 55.72 psf (negative)	0.12" 0.14"
ASTM E 330	Uniform Load Deflection (Deflections reported were taken on the transo (Loads were held for 10 seconds) 44.24 psf (positive) 55.72 psf (negative)	om sill) 0.73" 0.79"
ASTM E 330	Uniform Load Structural (Permanent sets reported were taken on the ast (Loads were held for 10 seconds) 61.94 psf (positive) 83.58 psf (negative)	<0.01" <0.01"
ASTM E 330	Uniform Load Structural (Permanent sets reported were taken on the tra (Loads were held for 10 seconds) 61.94 psf (positive) 83.58 psf (negative)	<0.01" 0.02"

General Note: All testing was performed in accordance with the referenced standards.

Tape and film were used to seal against air leakage during structural testing. In our opinion, the tape and film did not influence the results of the test.

Drawing Reference: The test specimen drawings have been reviewed by Architectural Testing and are representative of the test specimen reported herein.

List of Official Observers:

Name	<u>Company</u>
Gene Denley	GlassCraft Door Company
Andy Cost	Architectural Testing, Inc.



81838.01-801-44 Page 5 of 6

Revision 3: 07/21/10

**Detailed drawings, data sheets, representative samples of test specimens, a copy of this report, or other pertinent project documentation will be retained by Architectural Testing, Inc. for a period of four years from the original test date. At the end of this retention period, such materials shall be discarded without notice and the service life of this report will expire.

Results obtained are tested values and were secured by using the designated test methods. If test specimen contains glazing, no conclusions of any kind regarding the adequacy or inadequacy of the glass in the test specimen can be made. This report does not constitute certification of this product nor an opinion or endorsement by this laboratory. It is the exclusive property of the client so named herein and relates only to the specimen(s) tested. This report may not be reproduced, except in full, without the written approval of Architectural Testing, Inc.

For ARCHITECTURAL TESTING, INC:

Digitally Signed by: And Cost

Andy Cost Laboratory Manager John H. Waskow, P.E.

Director of Regional Operations

Shawn G. Collins, P.E.

Digitally Signed by: Shawn G. Collins

Laboratory Support Engineer

AC:hd/cmd

Attachments (pages): This report is complete only when all attachments listed are included.

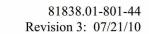
Appendix-A: Drawings (14)



81838.01-801-44 Page 6 of 6 Revision 3: 07/21/10

Revision Log


<u>Rev. #</u>	Date	Page(s)	Revision(s)	
0	06/20/08	N/A	Original report issue	
1	06/26/08	Cover and Page 1	Corrected Series/Model to Mahogany	
2	06/30/08	Cover and Page 1	Changed Series/Model from Mahogany to Mahogany Entry Door	
3	07/21/10	1, 5	Replaced Expiration Date wording with Record Retention End Date. Replaced cosigner Jeffrey T. Kaminski, P.E. with Shawn G. Collins, P.E.	

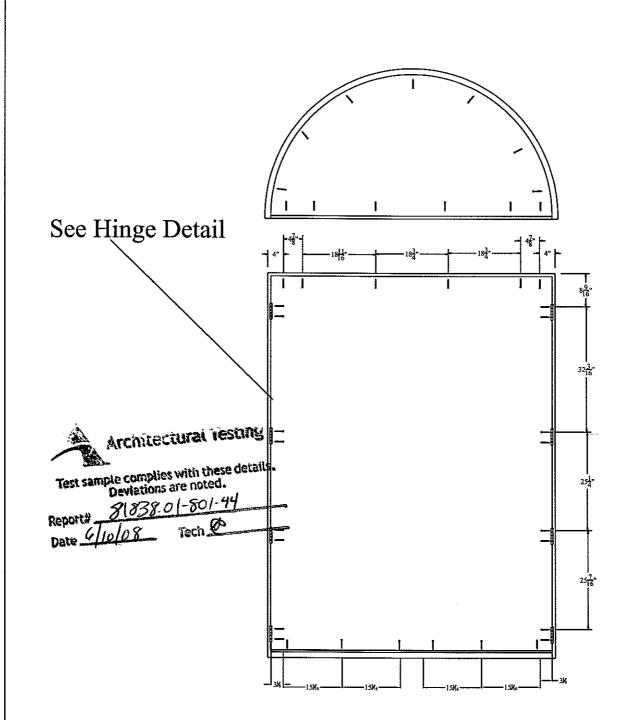




Appendix A

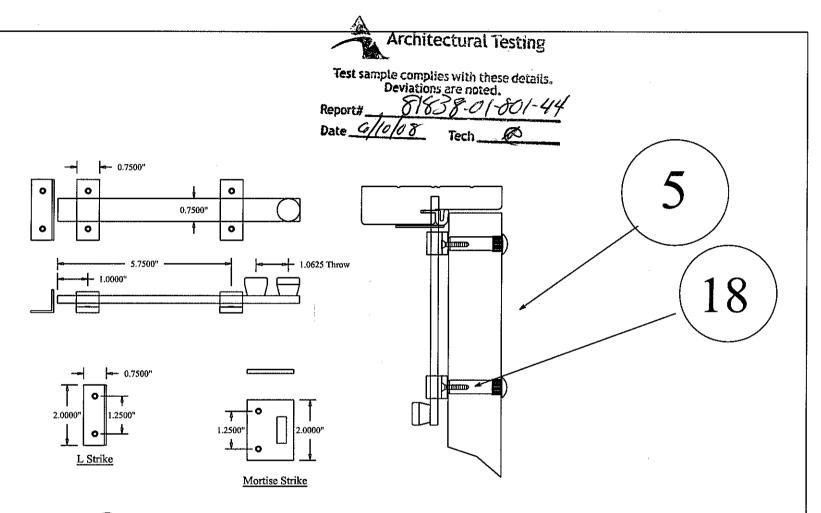
Drawings





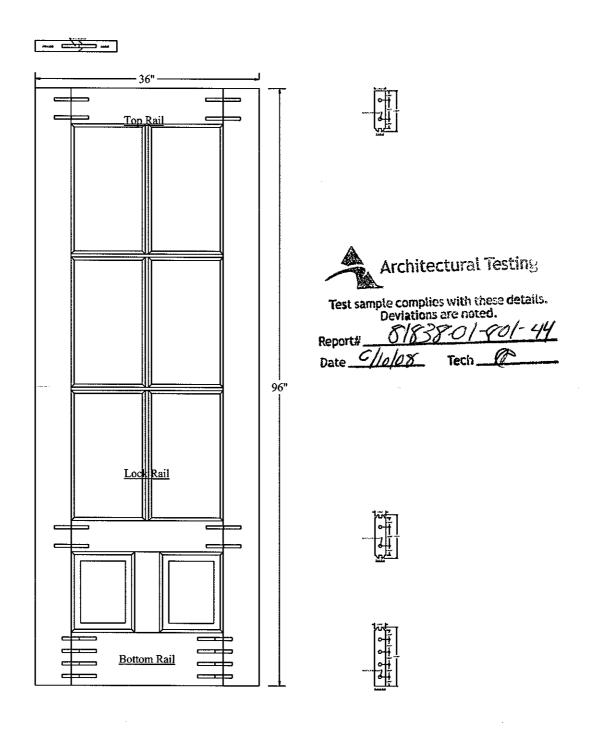
ANCHORING DIMENSION

Glass*Craft

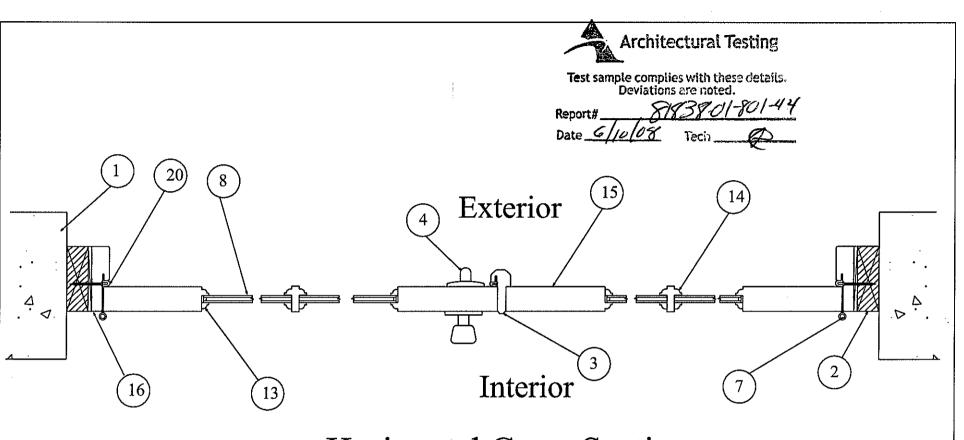


(F) Rockwood 580 Surface Bolt

Glass*Craft



Glass*Craft



Horizontal Cross Section

Glass*Craft

Hardwood Double Glazed Doors

Indali@daldaldaldallo

NOTE: On not install adaptering if using 110" (26 mm) hele.

- FOR F350/F355: Ensure pin is positioned to slide through correct backs at alot in cleadbolt.
- b. Insert housing through escutcheon and adapter ring and into door. Driver bar should side under deadbok.

instaleoión del alojamiento exterior

MOTA: Si se usa un agujero de 33 mm no se instala un anilo

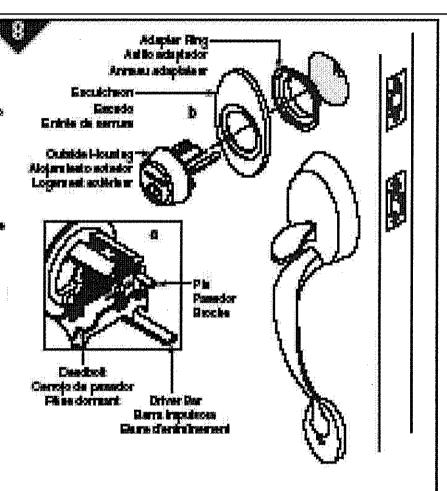
adaptador.


- a. ReRe LOS MODELOS Fato/Fato: Se debe verificar que el pasador setá colocado de manera que se desticasa travisada la namas en el pasado que comesponda a la distancia. comecta del borde de la puerta al centro de la bocallave.
- b. Introducir el alojamiento en la puerta, a través del escudo y
 del anillo adaptador. La barra impulsora debe dedicarea
 debajo del pasado.

Installation du logement solérisur

RENASCUE: Ne pae instaler farmeau achetateur ai le Insu 35 mm est utileë.

- a. POUR les modéles F350/F352: S'assurer que la broche est placés de sorte à glisser clans la ferte d'écuriement correct du pine donnant.
- b. Insérer le logement par l'entrés de se mune et l'anneau adaptateur et dans la porte. La baire d'entrénement doit glisser asuelle pière dormant;





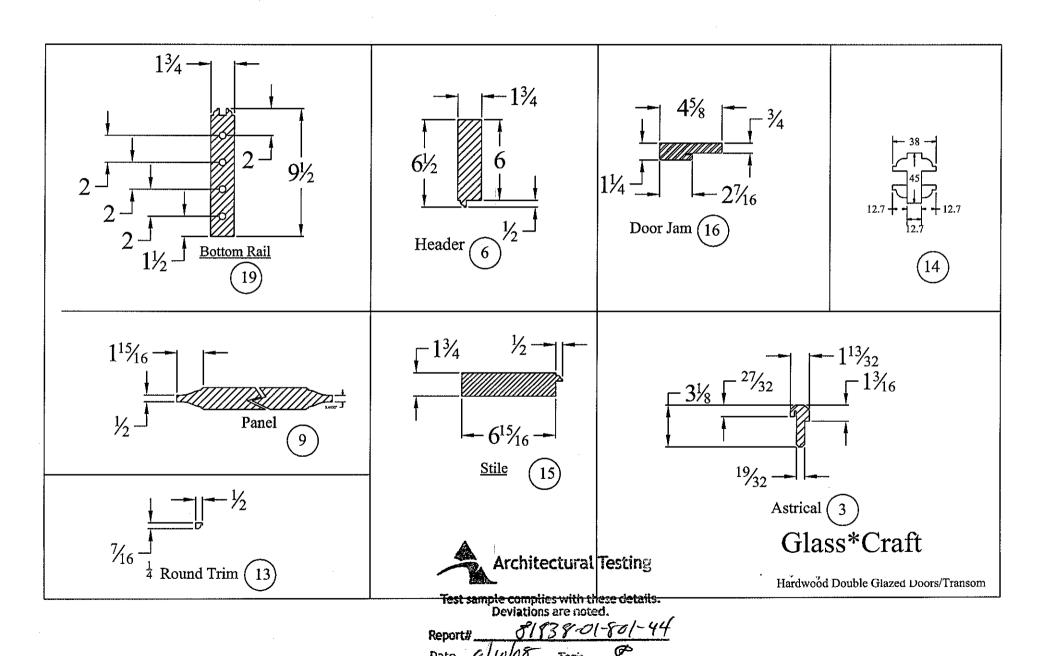
Glass*Craft

Test sample complies with these details.

Deviations are noted.

Hardwood Double Glazed Doors/Transom

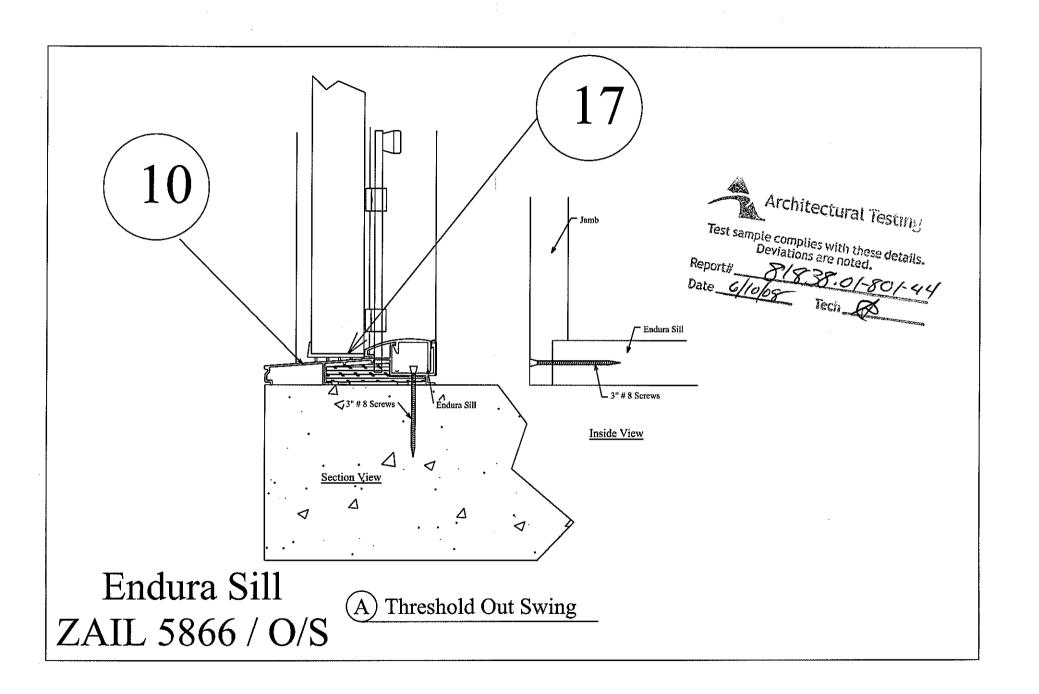
Report# 8/838-0/-801-44

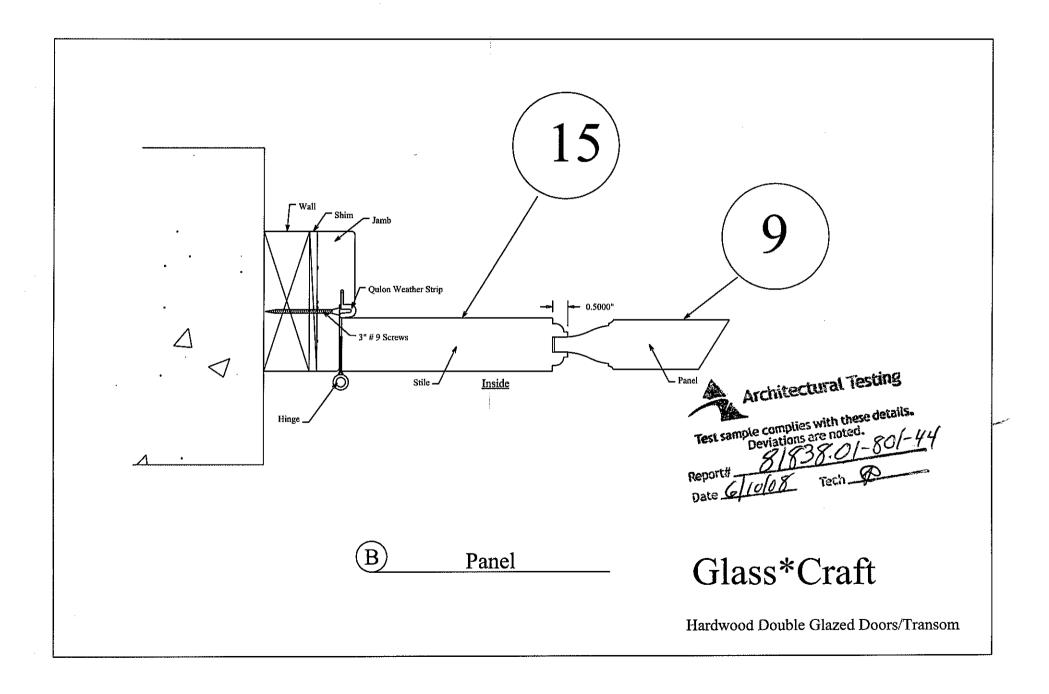


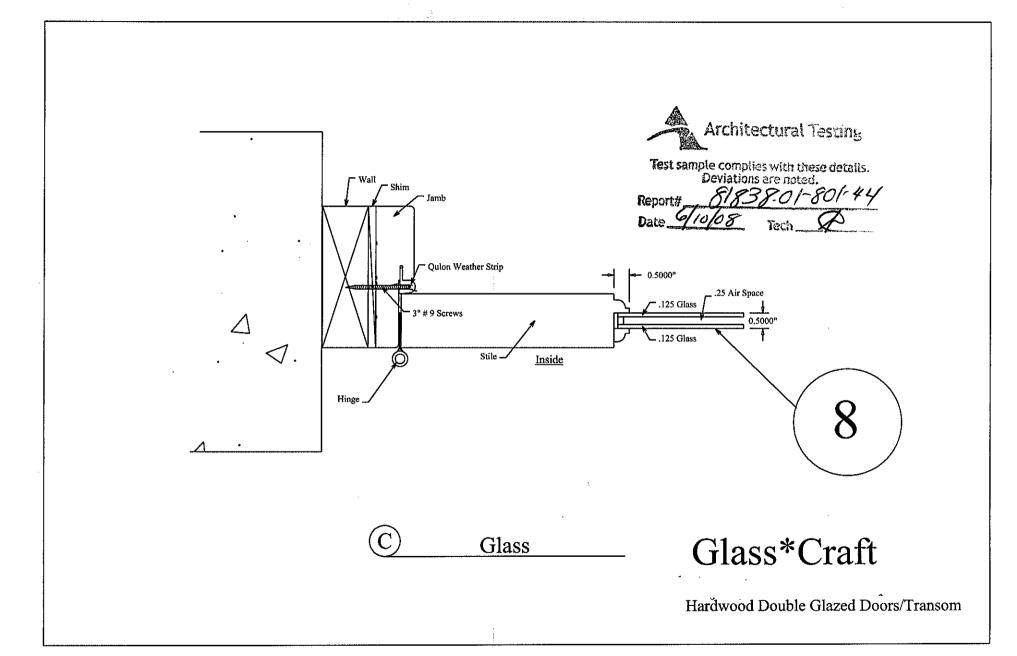


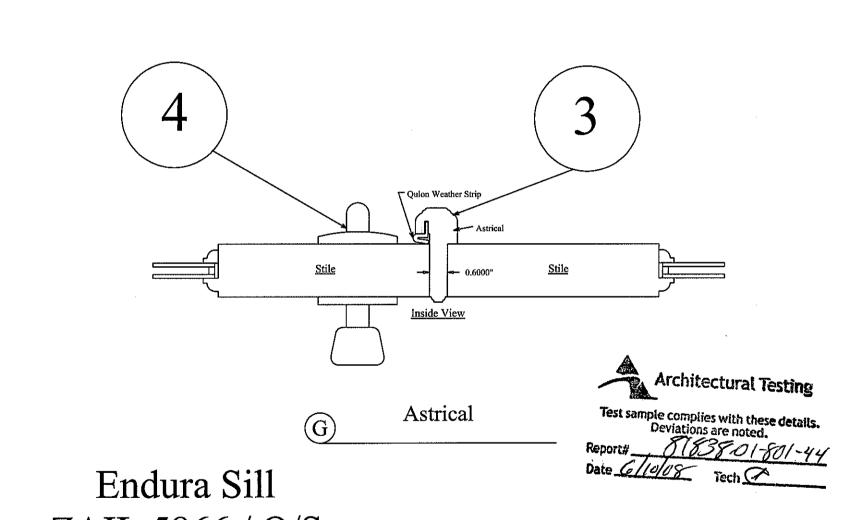
Test sample complies with these details.

		ne compues Deviations a	es with these details.
	Report#		538-01-801-44
	Date <u>6/10</u>	108	Tech C
	List of Material		
Item#	Discription	Material	Endura Sill (10) Stile (15) Mull (14)
1	Masonry	CONC.	
2	2x Buck	Wood	Panel
3	Astrical	Wood	9
4	Schlage lock Set	Metal	Round Trim (13)
5	Rockwood Serface Bolts #580	Metal	
6	Top Header	Wood	
7	Penrond 4"x4" 5/8" Radius Hinge	Metal	Endura Sill
8	Glass	Glass	ZAIL 5866 / O/S Door Jam (16) Astrical (3)
9	Panel	Wood	
10	Endura Sill ZAIL 5866 / I/S	Alum.	~ ~ ~ ~ ~ ~ ~ ~ ~ ~ ~ ~ ~ ~ ~ ~ ~ ~ ~
11	3" #9 Wood screw	Metal	Schlage Lock Set (4)
12	#9x1" PFH Wood Screw	Metal	weather strip Q0 Glass 8
13	¹ / ₄ Round Trim	Wood	
14	Mull	Wood	10-32 Sex Bolt (18)
15	Stile	Wood	Tourse Tic Set Politic Nega
16	Door Jam	Wood	
17	Bottom Door sweep	Rubber	
18	10-32 Sex Bolt	Metal	Penrond 4"x4" 5/8" Radius Hinge Bottom Door sweep (17)
19	Bottom Rail	Wood	
20	weather strip	Foam	Glass*Craft
21	Endura Sill ZAIL 5866 / O/S	Alum.	Surface Bolt #580,#581 5

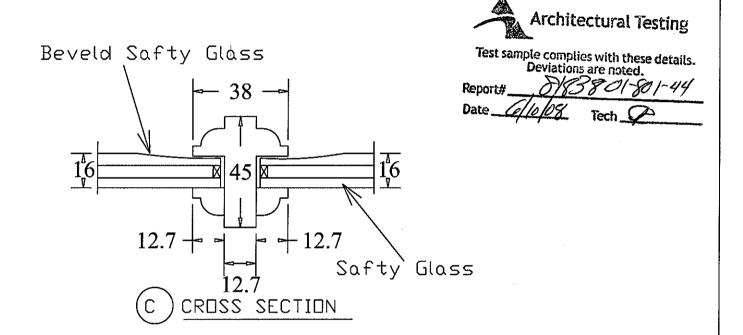






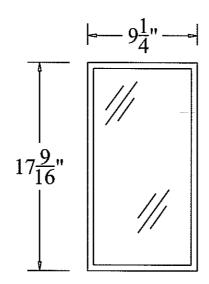


ZAIL 5866 / O/S



Glass*Craft





Glass*Craft