REVISIONS							
REV	DESCRIPTION	DATE	APPROVED				
А	REVISED PER NEW REQUIREMENTS	01/09/18	R.L.				

NOTES:

- 1. THE PRODUCT SHOWN HEREIN IS DESIGNED AND MANUFACTURED TO COMPLY WITH REQUIREMENTS OF THE FLORIDA BUILDING CODE INCLUDING THE HVHZ.
- 2. WOOD FRAMING AND MASONRY OPENING TO BE DESIGNED AND ANCHORED TO PROPERLY TRANSFER ALL LOADS TO STRUCTURE. FRAMING AND MASONRY OPENING IS THE RESPONSIBILITY OF THE ARCHITECT OR ENGINEER OF RECORD.
- 3. 1X BUCK OVER MASONRY/CONCRETE IS OPTIONAL. WHERE 1X BUCK IS NOT USED DISSIMILAR MATERIALS MUST BE SEPARATED WITH APPROVED COATING OR MEMBRANE. SELECTION OF COATING OR MEMBRANE IS THE RESPONSIBILITY OF THE ARCHITECT OR ENGINEER OF RECORD.
- 4. ALLOWABLE STRESS INCREASE OF 1/3 WAS NOT USED IN THE DESIGN OF THE PRODUCT SHOWN HEREIN. WIND LOAD DURATION FACTOR Cd=1.6 WAS USED FOR WOOD ANCHOR CALCULATIONS.
- 5. FRAME MATERIAL: EXTRUDED ALUMINUM 6063-T6.
- 6. UNITS MUST BE GLAZED PER ASTM E1300-04/09, SEE SHEET 12 FOR DETAILS.
- 7. APPROVED IMPACT PROTECTIVE SYSTEM <u>IS NOT REQUIRED</u> FOR THIS PRODUCT IN WIND BORNE DEBRIS REGIONS.
- 8. SHIM AS REQUIRED AT EACH INSTALLATION ANCHOR WITH LOAD BEARING SHIM. SHIM WHERE SPACE OF 1/16" OR GREATER OCCURS. MAXIMUM ALLOWABLE SHIM STACK TO BE 1/4".
- 9. FOR ANCHORING INTO WOOD FRAMING OR 2X BUCK USE #10 WOOD SCREWS WITH SUFFICIENT LENGTH TO ACHIEVE A 1 1/4" MINIMUM EMBEDMENT INTO SUBSTRATE. LOCATE ANCHORS AS SHOWN IN ELEVATIONS AND INSTALLATION DETAILS.
- 10. FOR ANCHORING INTO MASONRY/CONCRETE USE 3/16" TAPCONS WITH SUFFICIENT LENGTH
 TO ACHIEVE A 1 1/4" MINIMUM EMBEDMENT INTO SUBSTRATE WITH 2" MINIMUM EDGE
 DISTANCE. LOCATE ANCHORS AS SHOWN IN ELEVATIONS AND INSTALLATION DETAILS.
- 11. FOR ANCHORING TROUGH FRAME INTO METAL STRUCTURE USE #10 SMS OR SELF DRILLING SCREWS WITH SUFFICIENT LENGTH TO ACHIEVE 3 THREADS MINIMUM BEYOND STRUCTURE INTERIOR WALL. LOCATE ANCHORS AS SHOWN IN ELEVATIONS AND INSTALLATION DETAILS.
- 12. ALL FASTENERS TO BE CORROSION RESISTANT.

- 13. INSTALLATION ANCHORS SHALL BE INSTALLED IN ACCORDANCE WITH ANCHOR

 MANUFACTURER'S INSTALLATION INSTRUCTIONS AND ANCHORS SHALL NOT BE USED IN

 SUBSTRATES WITH STRENGTHS LESS THAN THE MINIMUM STRENGTH SPECIFIED BELOW:
- A. WOOD MINIMUM SPECIFIC GRAVITY OF G=0.42
- B. CONCRETE MINIMUM COMPRESSIVE STRENGTH OF 3,192 PSI.
- C. MASONRY STRENGTH CONFORMANCE TO ASTM C-90, GRADE N, TYPE 1 (OR GREATER).
- D. METAL STRUCTURE: STEEL 18GA, 33KSI OR ALUMINUM 6063-T5 .048" THICK MINIMUM 14. APPROVED CONFIGURATION:
- 2 TRACK: XX, OX, XO, OXO, XXO, OXX, OXXO, XXXX, PX, XP, PXX, XXP. PXXP, PXXXXP.
- 3 TRACK: XXXX, XXO, OXX, XXX, OXXO, XXXO, OXXX, XXXXXX, OXXXXO, PXXX, XXXP, PXXXXXXP.
- 4 TRACK: OXXX, XXXX, XXXXXXXX, OXXXXXXO, PXXXX, XXXXP, PXXXXXXXP.
- 15. APPROVED DOOR: BYPASS, 135° OR 90°. 135° OR 90° CORNERS MAY BE INSIDE OR OUTSIDE CORNERS.

SIGNED: 01/09/2018



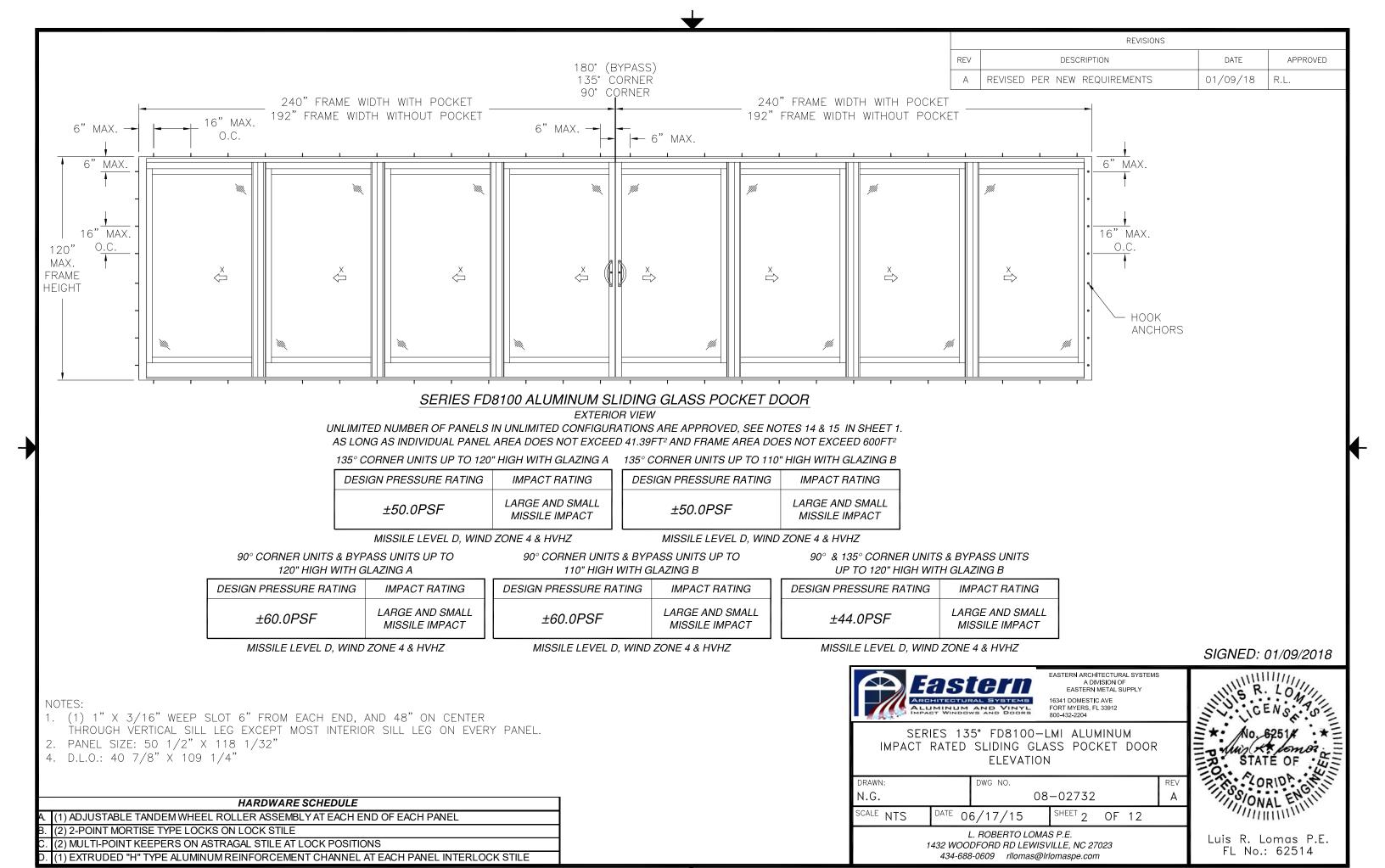
EASTERN ARCHITECTURAL SYSTEMS
A DIVISION OF
EASTERN METAL SUPPLY
16341 DOMESTIC AVE
FORT IMMERS EL 33912

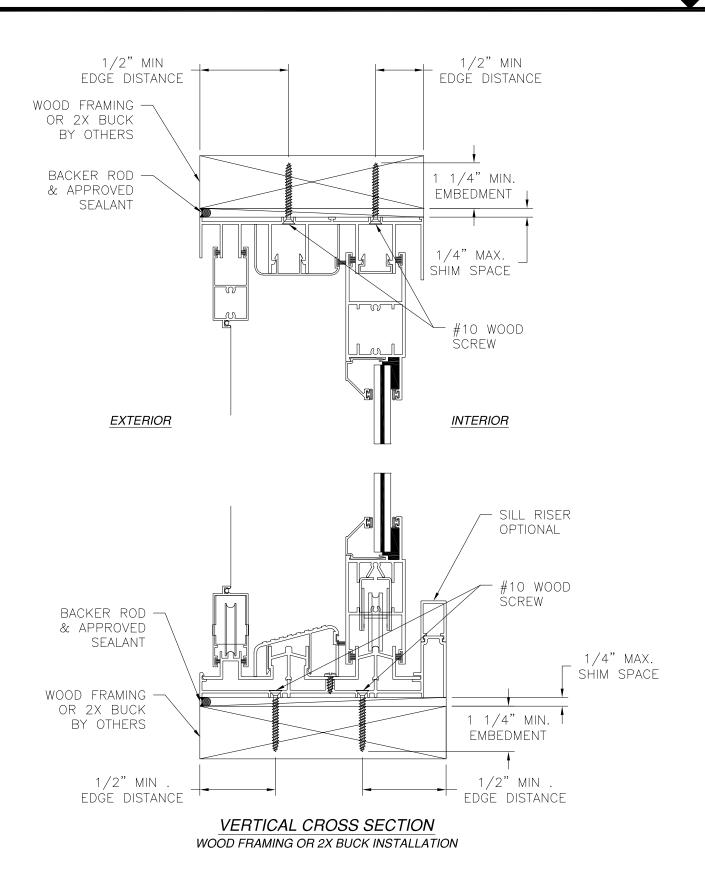
16341 DOMESTIC AVE FORT MYERS, FL 33912 800-432-2204

SERIES 135° FD8100-LMI ALUMINUM IMPACT RATED SLIDING GLASS POCKET DOOR NOTES

			140123					
	DRAWN:		DWG NO.		REV			
SHEET NO.	DESCRIPTION	N.G.	N.G.		08-02732			
1	NOTES	SCALE NTS	DATE O	6/17/15	SHEET 1 OF 12			
2	ELEVATION AND GLAZING DETAILS		L. ROBERTO LOMAS P.E. 1432 WOODFORD RD LEWISVILLE, NC 27023 434-688-0609 rllomas@lrlomaspe.com					
3 - 12	INSTALLATION DETAILS							

Luis R. Lomas P.E. FL No.: 62514

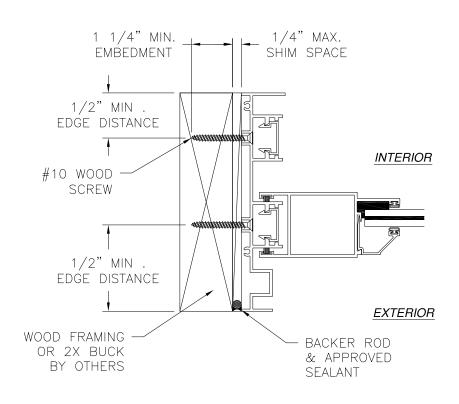




1. INTERIOR AND EXTERIOR FINISHES. BY OTHERS. NOT SHOWN FOR CLARITY.

2. PERIMETER AND JOINT SEALANT BY OTHERS TO BE DESIGNED IN ACCORDANCE WITH ASTM E2112


REVISIONS REV DESCRIPTION DATE APPROVED REVISED PER NEW REQUIREMENTS 01/09/18 R.L.



JAMB INSTALLATION DETAIL WOOD FRAMING OR 2X BUCK INSTALLATION

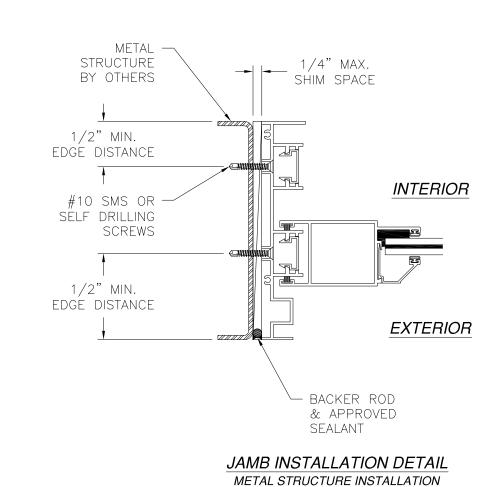
SIGNED: 01/09/2018





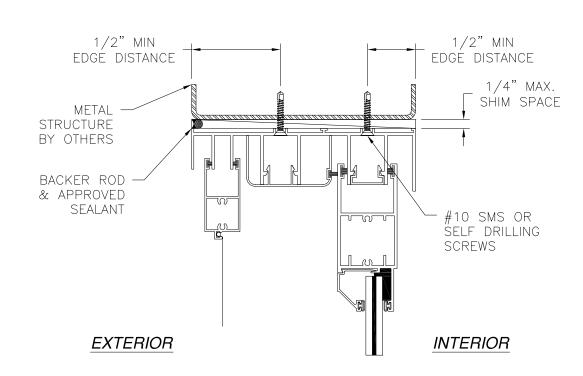
Luis R. Lomas P.E. FL No.: 62514

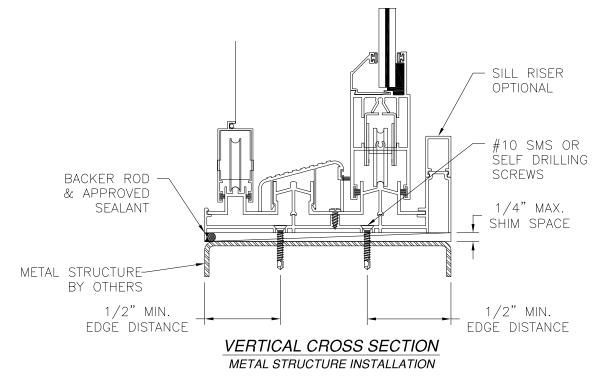
REVISIONS							
REV	DESCRIPTION	DATE	APPROVED				
А	REVISED PER NEW REQUIREMENTS	01/09/18	R.L.				



SIGNED: 01/09/2018



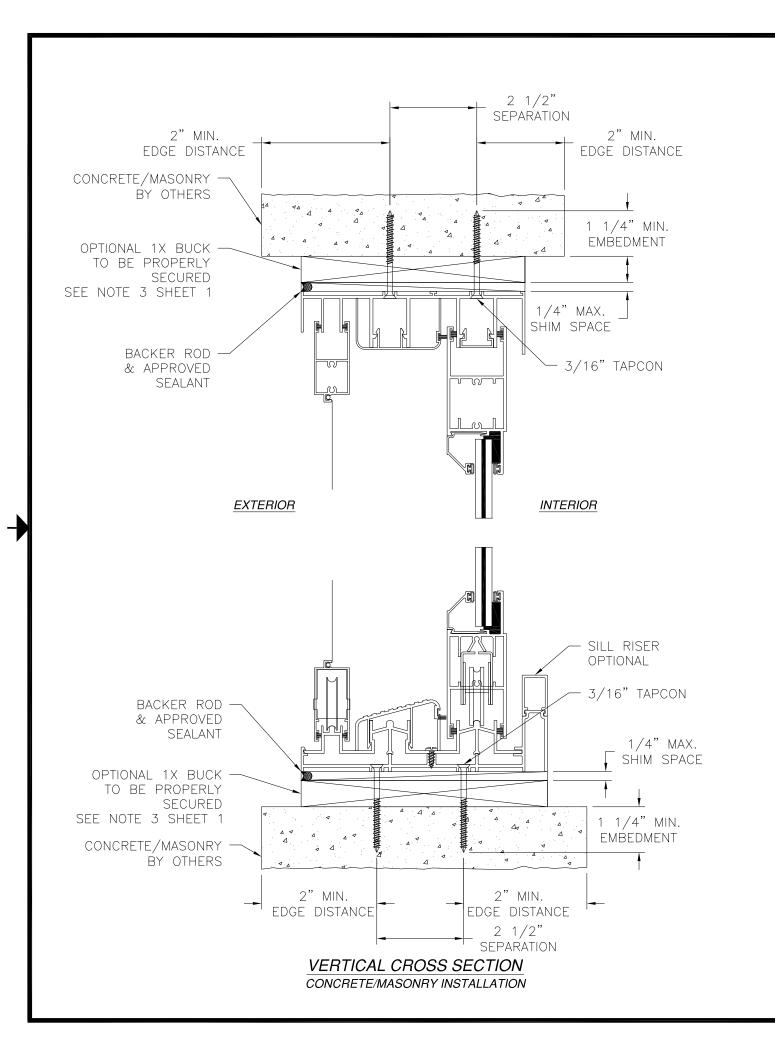




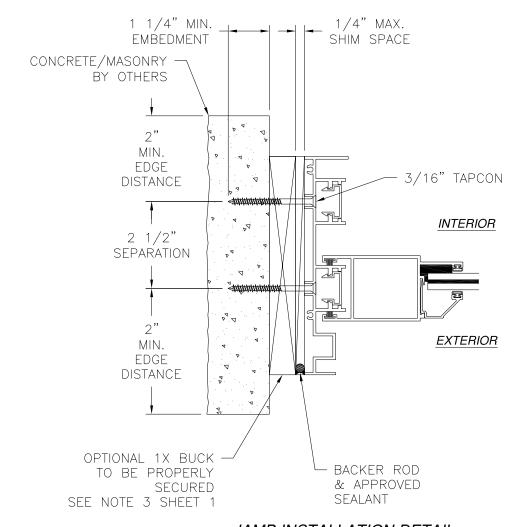
NOTES

1. INTERIOR AND EXTERIOR FINISHES, BY OTHERS, NOT SHOWN FOR CLARITY.

2. PERIMETER AND JOINT SEALANT BY OTHERS TO BE DESIGNED IN ACCORDANCE WITH ASTM E2112



REVISIONS REV DESCRIPTION DATE APPROVED REVISED PER NEW REQUIREMENTS 01/09/18 R.L.




JAMB INSTALLATION DETAIL CONCRETE/MASONRY INSTALLATION

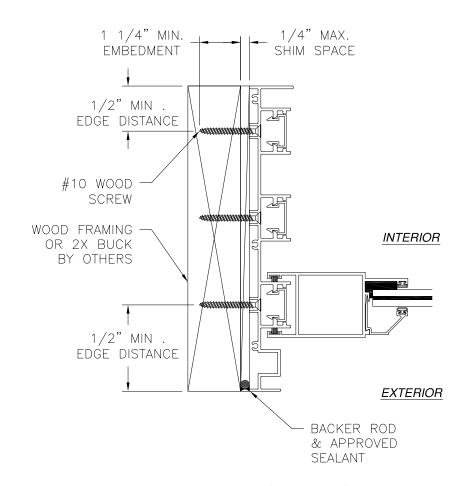
NOTES:

- 1. INTERIOR AND EXTERIOR FINISHES. BY OTHERS. NOT SHOWN FOR CLARITY.
- 2. PERIMETER AND JOINT SEALANT BY OTHERS TO BE DESIGNED IN ACCORDANCE WITH ASTM E2112

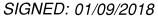
SIGNED: 01/09/2018



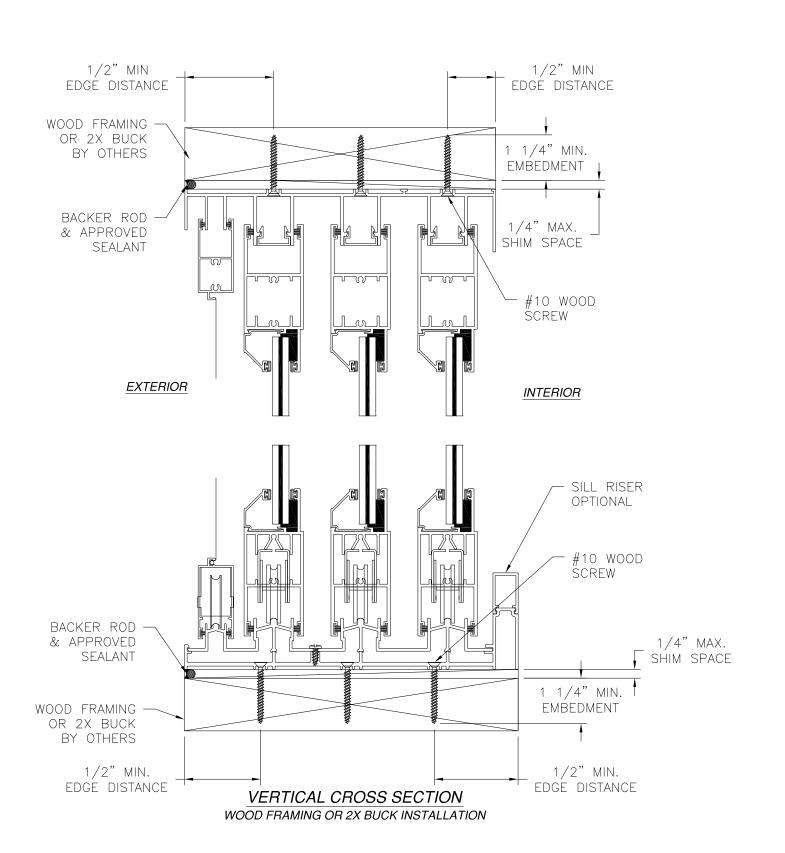




JAMB INSTALLATION DETAIL
WOOD FRAMING OR 2X BUCK INSTALLATION



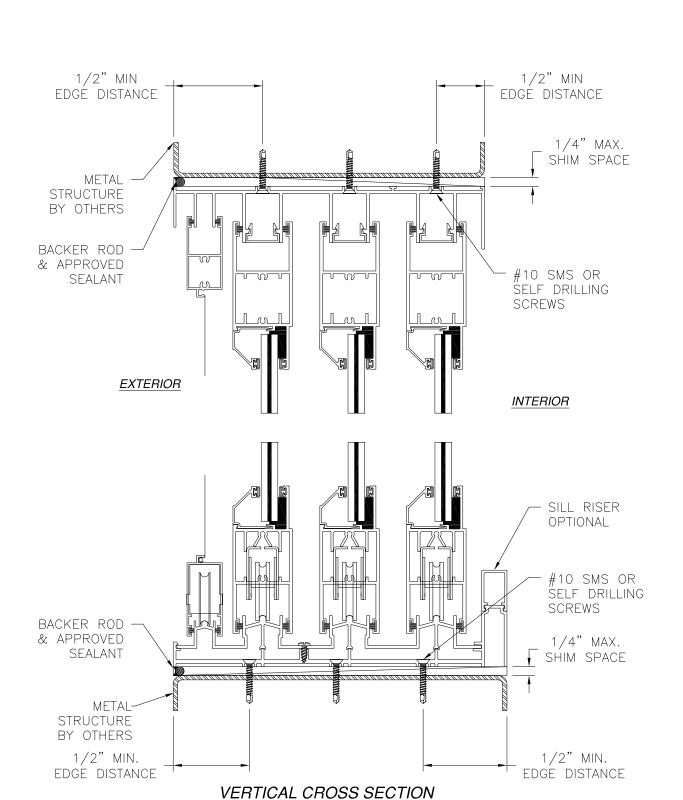




NOTES

1. INTERIOR AND EXTERIOR FINISHES, BY OTHERS, NOT SHOWN FOR CLARITY.

2. PERIMETER AND JOINT SEALANT BY OTHERS TO BE DESIGNED IN ACCORDANCE WITH ASTM E2112



METAL STRUCTURE INSTALLATION

NOTES:

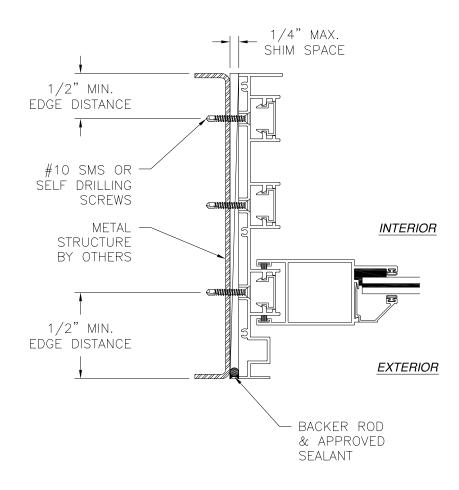
1. INTERIOR AND EXTERIOR FINISHES, BY OTHERS, NOT SHOWN FOR CLARITY.

2. PERIMETER AND JOINT SEALANT BY OTHERS TO BE DESIGNED IN ACCORDANCE WITH ASTM E2112

REVISIONS

REV DESCRIPTION DATE APPROVED


A REVISED PER NEW REQUIREMENTS 01/09/18 R.L.



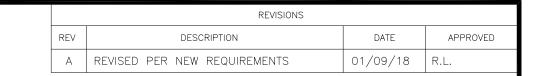
JAMB INSTALLATION DETAIL METAL STRUCTURE INSTALLATION

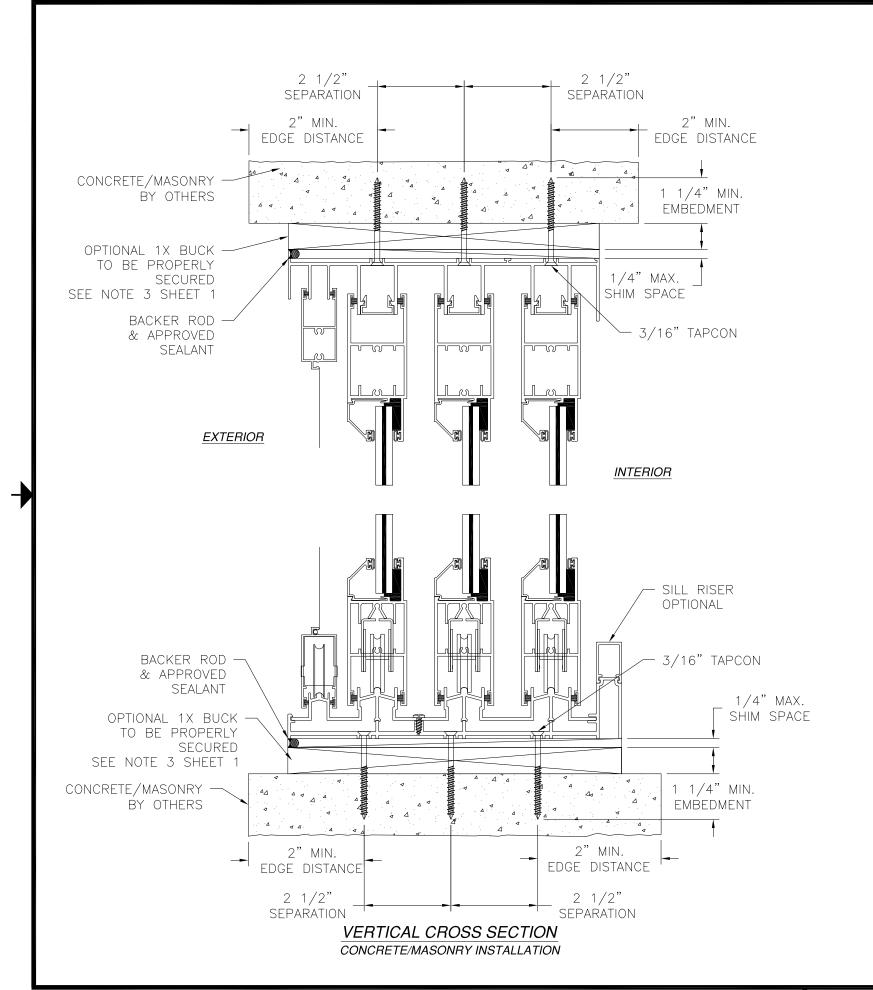
SIGNED: 01/09/2018

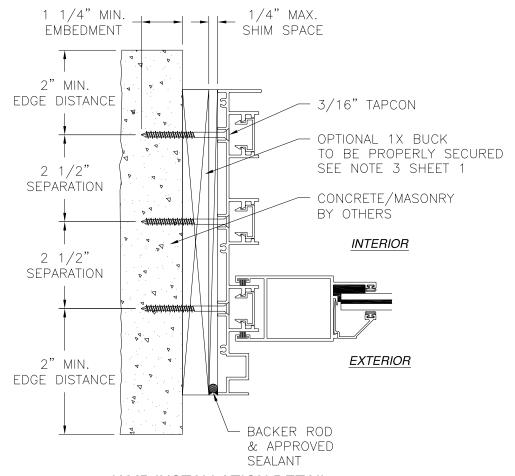




FL No.: 62514







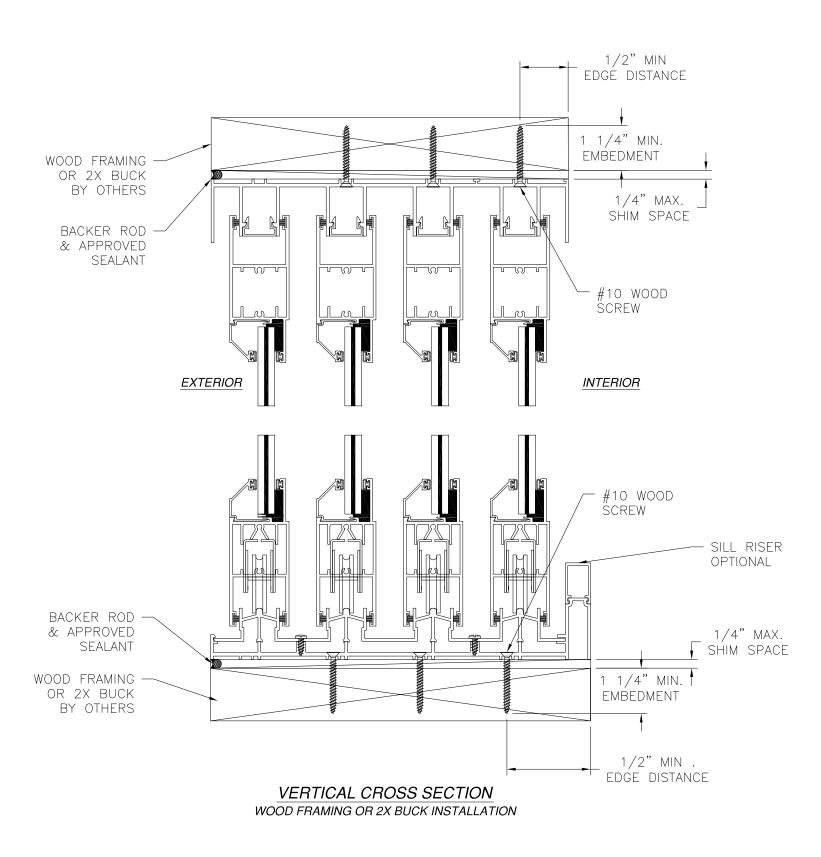
JAMB INSTALLATION DETAIL CONCRETE/MASONRY INSTALLATION

NOTES:

1. INTERIOR AND EXTERIOR FINISHES, BY OTHERS, NOT SHOWN FOR CLARITY. 2. PERIMETER AND JOINT SEALANT BY OTHERS TO BE DESIGNED IN ACCORDANCE WITH ASTM E2112

SIGNED: 01/09/2018


							SIGNED: 01/03/2010
ARC	HITECTUR	CONTRACTOR OF THE PROPERTY OF	EASTERN ARCH A DI EASTERN 16341 DOMESTI FORT MYERS, F 800-432-2204	VISION OF METAL SU C AVE			ILLUS R. LONA
SERIES 135° FD8100-LMI ALUMINUM IMPACT RATED SLIDING GLASS POCKET DOOR 3 TRACK INSTALLATION DETAILS						No. 62514 *=	
DRAWN:		DWG NO.				REV	CORIO
N.G.		30	3-02732			Α	MONAL ENGLIS
SCALE NTS	DATE 0	6/17/15	SHEET 8	OF	12		Milling
1	432 WOO	L. ROBERTO LOMA DFORD RD LEWIS 3-0609 rllomas@l	VILLE, NC 27				Luis R. Lomas P.E. FL No.: 62514

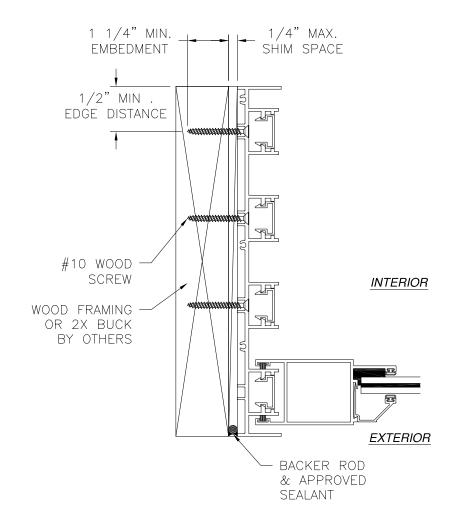


NOTES:

1. INTERIOR AND EXTERIOR FINISHES, BY OTHERS, NOT SHOWN FOR CLARITY.

2. PERIMETER AND JOINT SEALANT BY OTHERS TO BE DESIGNED IN ACCORDANCE WITH ASTM E2112



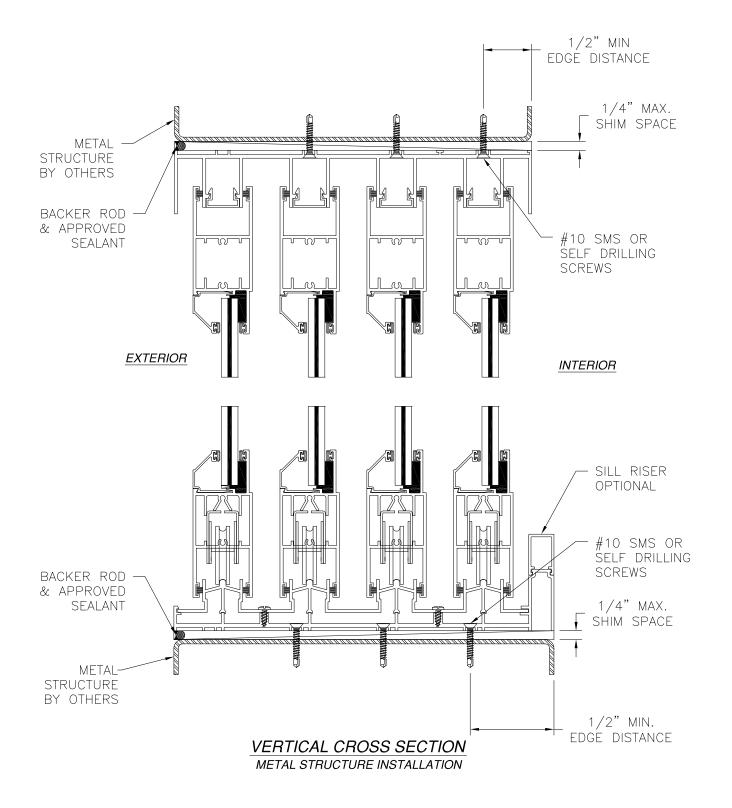


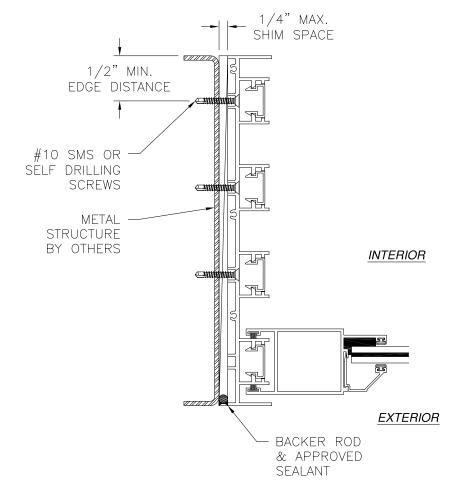
JAMB INSTALLATION DETAIL WOOD FRAMING OR 2X BUCK INSTALLATION

SIGNED: 01/09/2018



REVISIONS							
REV	DESCRIPTION	DATE	APPROVED				
А	REVISED PER NEW REQUIREMENTS	01/09/18	R.L.				





JAMB INSTALLATION DETAIL METAL STRUCTURE INSTALLATION

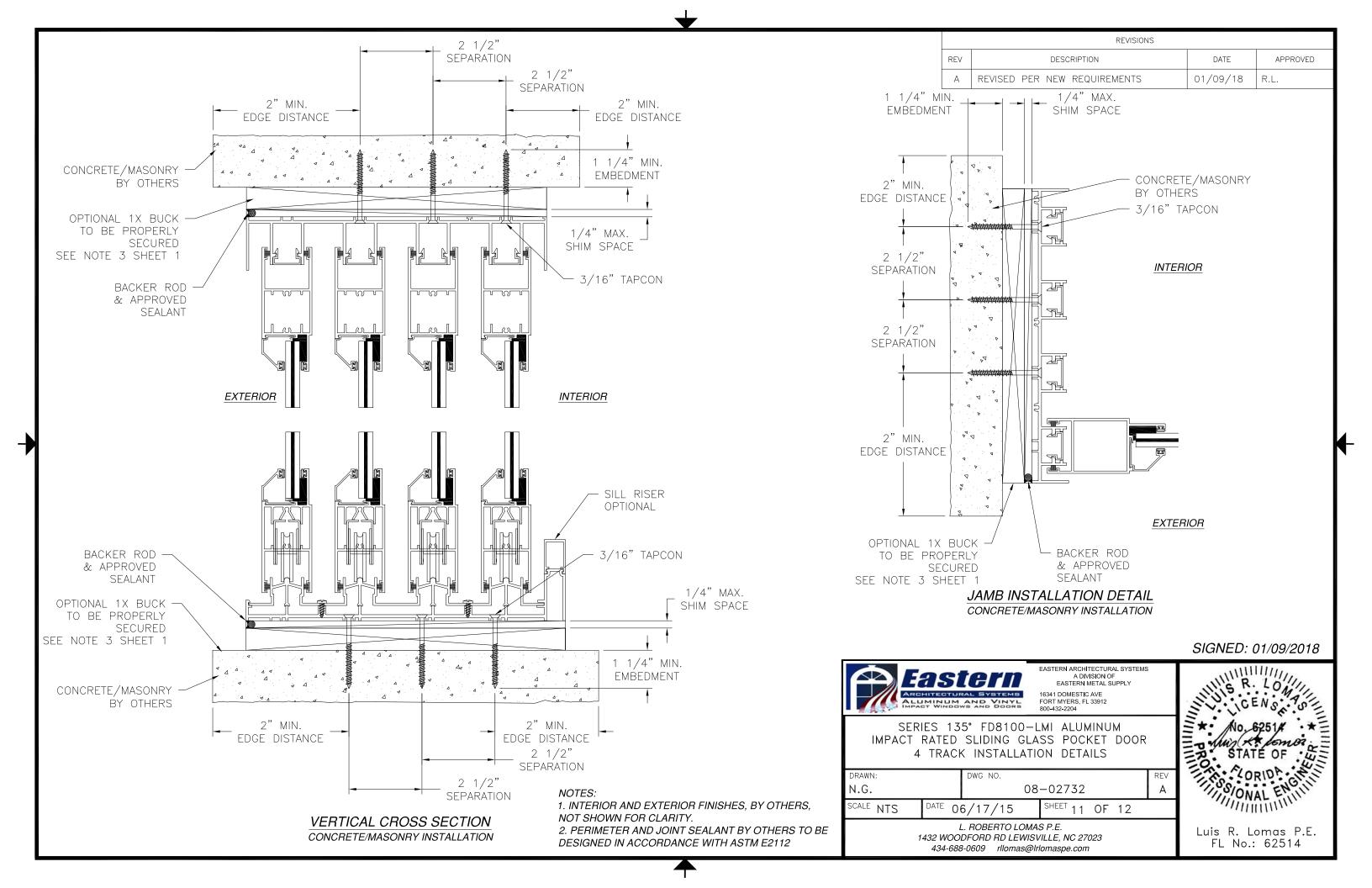
SIGNED: 01/09/2018

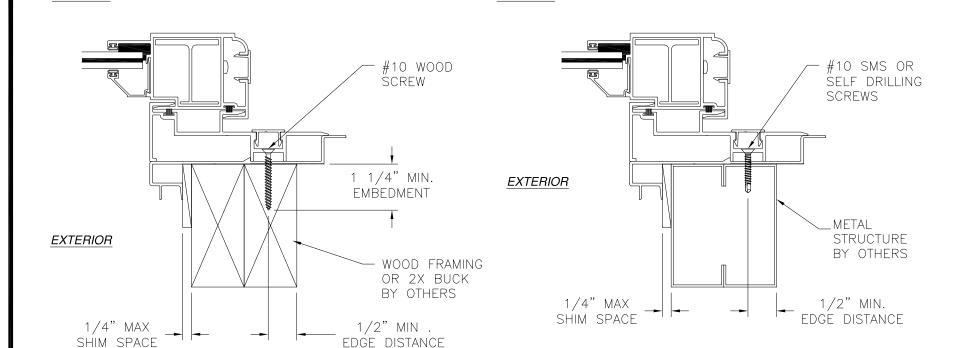


NOTES

1. INTERIOR AND EXTERIOR FINISHES, BY OTHERS, NOT SHOWN FOR CLARITY.

2. PERIMETER AND JOINT SEALANT BY OTHERS TO BE DESIGNED IN ACCORDANCE WITH ASTM E2112





INTERIOR

HOOK INSTALLATION DETAIL

METAL STRUCTURE INSTALLATION

INTERIOR

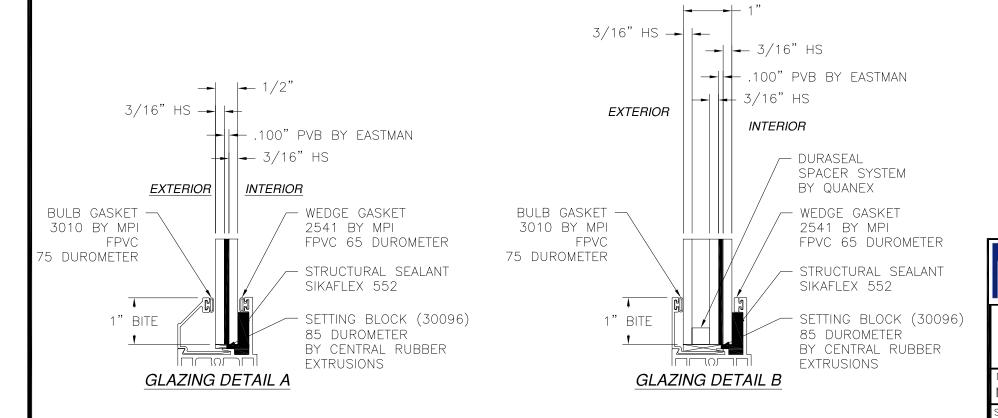
HOOK INSTALLATION DETAIL

WOOD FRAMING OR 2X BUCK INSTALLATION

REVISIONS REV DESCRIPTION DATE APPROVED REVISED PER NEW REQUIREMENTS 01/09/18 R.L.

NOTES:

1. INTERIOR AND EXTERIOR FINISHES, BY OTHERS, NOT SHOWN FOR CLARITY. 2. PERIMETER AND JOINT SEALANT BY OTHERS TO BE DESIGNED IN ACCORDANCE WITH ASTM E2112





Luis R. Lomas P.E. FL No.: 62514