	TABLE OF CONTENTS			31 DOUB 48 x VATION A
SHEET NO. DESCRIPTION DRAWN:			DWG NO.	
1	ELEVATION AND NOTES	А.М.		
2	INSTALLATION DETAILS	SCALE NTS	DATE 0	7/29/08
				, ,

- NOTES:
- 1. MAXIMUM SASH SIZE: 44 3/8" X 35 5/8" 2. MAXIMUM D.L.O.: 43 1/4" X 34 5/8"

DESIGN PRESSURE RATING	IMPACT RATING
±50.0PSF	NONE

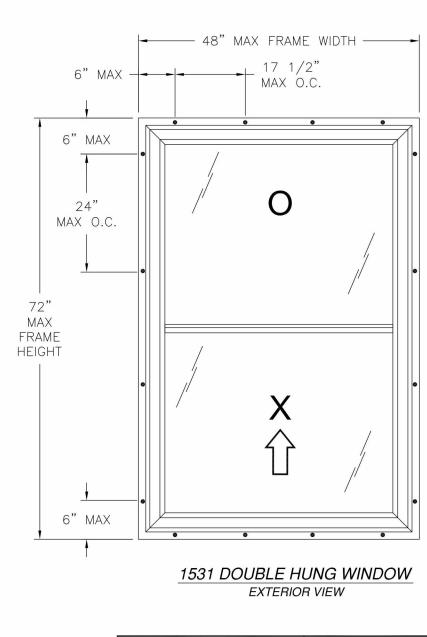
DESIGN PRESSURE RATING	IMPACT RATING
±50.0PSF	NONE

11. ALL FASTENERS TO BE CORROSION RESISTANT. 12. INSTALLATION ANCHORS SHALL BE INSTALLED IN ACCORDANCE WITH ANCHOR A. WOOD - MINIMUM SPECIFIC GRAVITY OF G=0.42.

UMINUM AND

- 10. FOR ANCHORING INTO WOOD FRAMING OR 2X BUCK USE #8 WOOD SCREWS WITH ANCHORS AS SHOWN IN ELEVATIONS AND INSTALLATION DETAILS.
- DEBRIS REGIONS.
- 8. UNITS MUST BE GLAZED PER ASTM E1300-04.
- 7. FRAME MATERIAL: EXTRUDED RIGID PVC.
- OF SUSTAINING APPLICABLE LOADS.
- OCCURS. MAXIMUM ALLOWABLE SHIM STACK TO BE 1/4".
- RESPONSIBILITY OF THE ARCHITECT OR ENGINEER OF RECORD. PROVIDED.
- REQUIREMENTS OF THE FLORIDA BUILDING CODE.
- NOTES:

REVISIONS				
	REV DESCRIPTION A MANUFACTURER'S NAME CHANGE		DATE	APPROVED
			03/03/09	R.L.
	В	REVISED INSTALLATION DETAILS	06/18/15	R.L.



1. THE PRODUCT SHOWN HEREIN IS DESIGNED AND MANUFACTURED TO COMPLY WITH

2. WOOD FRAMING AND MASONRY OPENING TO BE DESIGNED AND ANCHORED TO PROPERLY TRANSFER ALL LOADS TO STRUCTURE. FRAMING AND MASONRY OPENING IS THE

3. BUCKS SHALL EXTEND BEYOND WINDOW INTERIOR FACE SO THAT FULL FRAME SUPPORT IS

4. SHIM AS NEEDED WITH LOAD BEARING SHIMS. SHIM WHERE SPACE OF 1/16" OR GREATER

5. SHIMS SHALL BE LOCATED, APPLIED AND MADE FROM MATERIALS AND THICKNESS CAPABLE

6. WIND LOAD DURATION FACTOR Cd=1.6 WAS USED FOR WOOD ANCHOR CALCULATIONS.

9. APPROVED IMPACT PROTECTIVE SYSTEM IS REQUIRED FOR THIS PRODUCT IN WIND BORNE

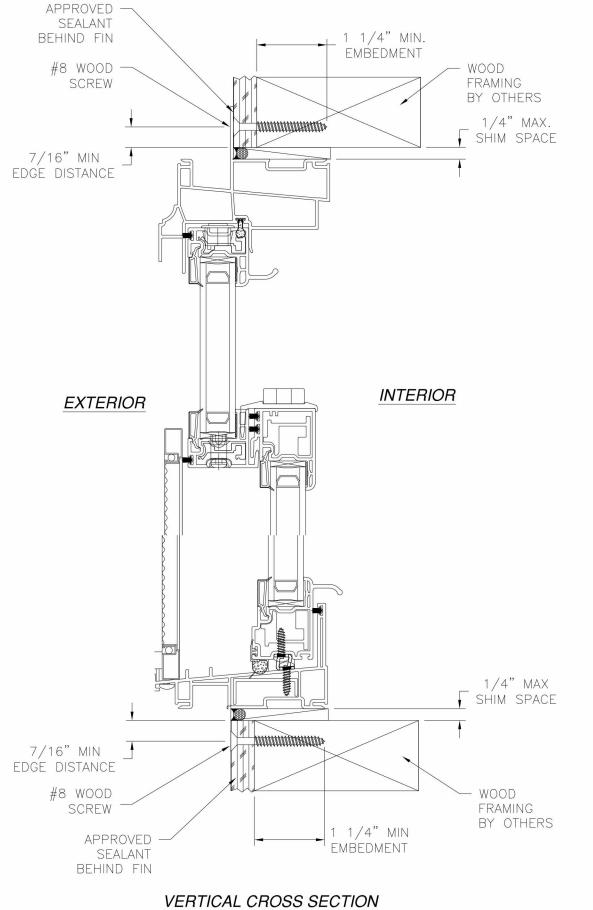
SUFFICIENT LENGTH TO ACHIEVE A 1 1/4" MINIMUM EMBEDMENT INTO SUBSTRATE. LOCATE

MANUFACTURER'S INSTALLATION INSTRUCTIONS AND ANCHORS SHALL NOT BE USED IN SUBSTRATES WITH STRENGTHS LESS THAN THE MINIMUM STRENGTH SPECIFIED BELOW:

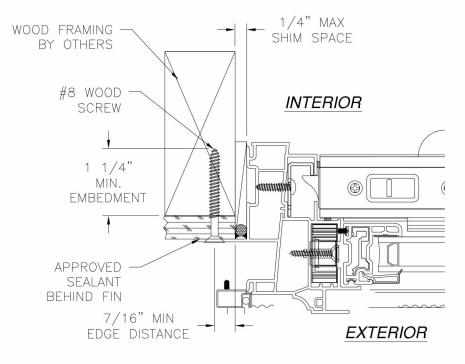
	EASTERN ARCHITECTURAL SYSTEMS A DIVISION OF EASTERN METAL SYPPLY 41 DOMESTIC AVE 74 JOYRES, FLORIDA 33912 423-2204	5	LICENST OFF
x 72	HUNG NOTES		No. 6251# *
08	-00560	rev B	SONAL ENUL
8	SHEET 1 OF 2		

SIGNED: 06/19/2015





WOOD FRAMING OR 2X BUCK INSTALLATION



JAMB INSTALLATION DETAIL WOOD FRAMING OR 2X BUCK INSTALLATION

NOTES:

 \frown

- 1. INTERIOR AND EXTERIOR FINISHES, BY OTHERS, NOT SHOWN FOR CLARITY.
- 2. PERIMETER AND JOINT SEALANT BY OTHERS TO BE DESIGNED IN ACCORDANCE WITH ASTM E2112

ARC	
	1531 DOUE 48 x INSTALLATIO
DRAWN: A.M.	DWG NO.
^{SCALE} NTS	DATE 07/29/08

REVISIONS			
DESCRIPTION	DATE	APPROVED	
FACTURER'S NAME CHANGE	03/03/09	R.L.	
ED INSTALLATION DETAILS	06/18/15	R.L.	

	EASTERN ARCHITECTURAL SYSTEMS A DIVISION OF EASTERN METAL SYPPLY 41 DOMESTIC AVE RT MYERS, FLORIDA 33912 1-432-2204	3	LICENST OFF
x 72	HUNG ETAILS		No. 6251# *
08	-00560	REV B	SONAL ENUL
8	SHEET 2 OF 2		

SIGNED: 06/19/2015