

SUPERBLUE VISIBILITIES / DISIBILITIES

ABOUT SUPERBLUE

At Superblue, we believe that art and creativity have the power to change how people understand the world we live in.

So we've teamed up with innovative artists who think the same. Artists who create experiential artworks that are as meaningful as they are breathtaking. Who push boundaries of what art can be, where it can be shown, and how it can be understood. Who invite audiences to participate in their extraordinary work to share in the experience of it together.

Superblue is an initiative designed to champion artists whose ideas are best expressed through large-scale immersive installations that are audacious, evocative, and impactful. A global network of Superblue experiential art centers, as well as other physical and digital platforms, are currently underway to support this vision.

Spearheaded by co-founders Marc Glimcher, President and CEO of Pace Gallery and Mollie Dent-Brocklehurst, previously President of Pace London, Superblue's Leadership team brings together expertise across art, audiences, production, entertainment and technology.

Welcome to Superblue. A new way to experience art, created by artists and completed by you.

Click here to know more about our leadership team

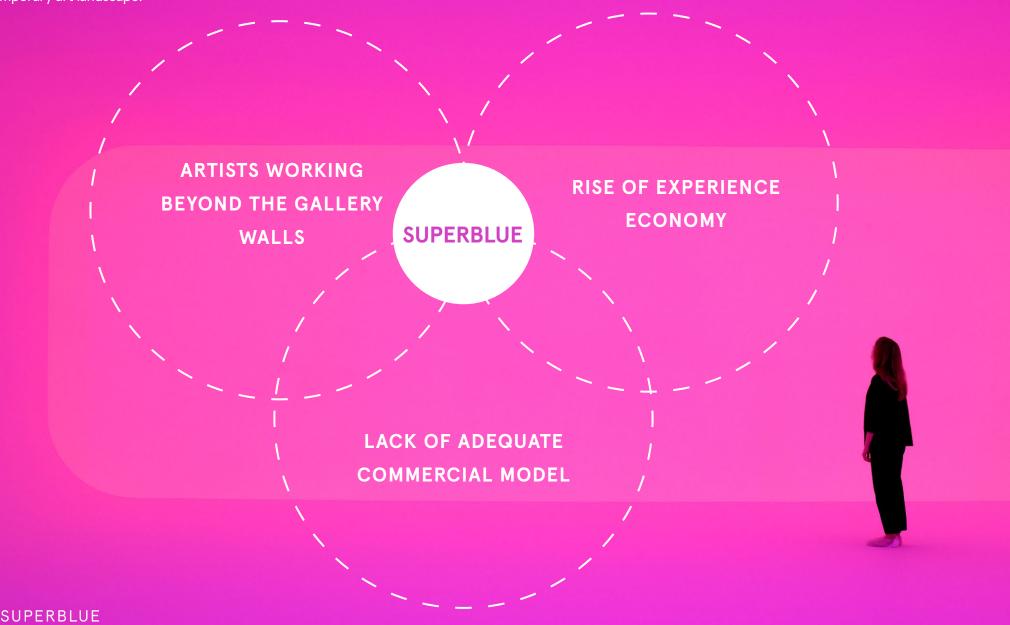
Click here to know more about the story behind our name





ORIGIN OF SUPERBLUE

Superblue is a ground-breaking new model, arising from several major shifts in the contemporary art landscape.

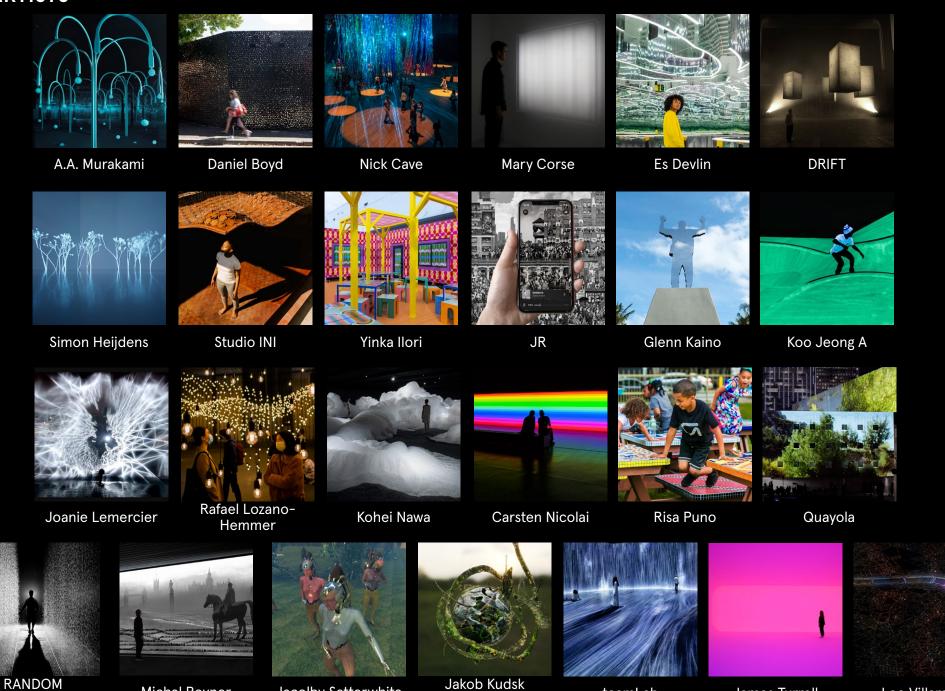


OUR ARTISTS

Michal Rovner

INTERNATIONAL

Jacolby Satterwhite



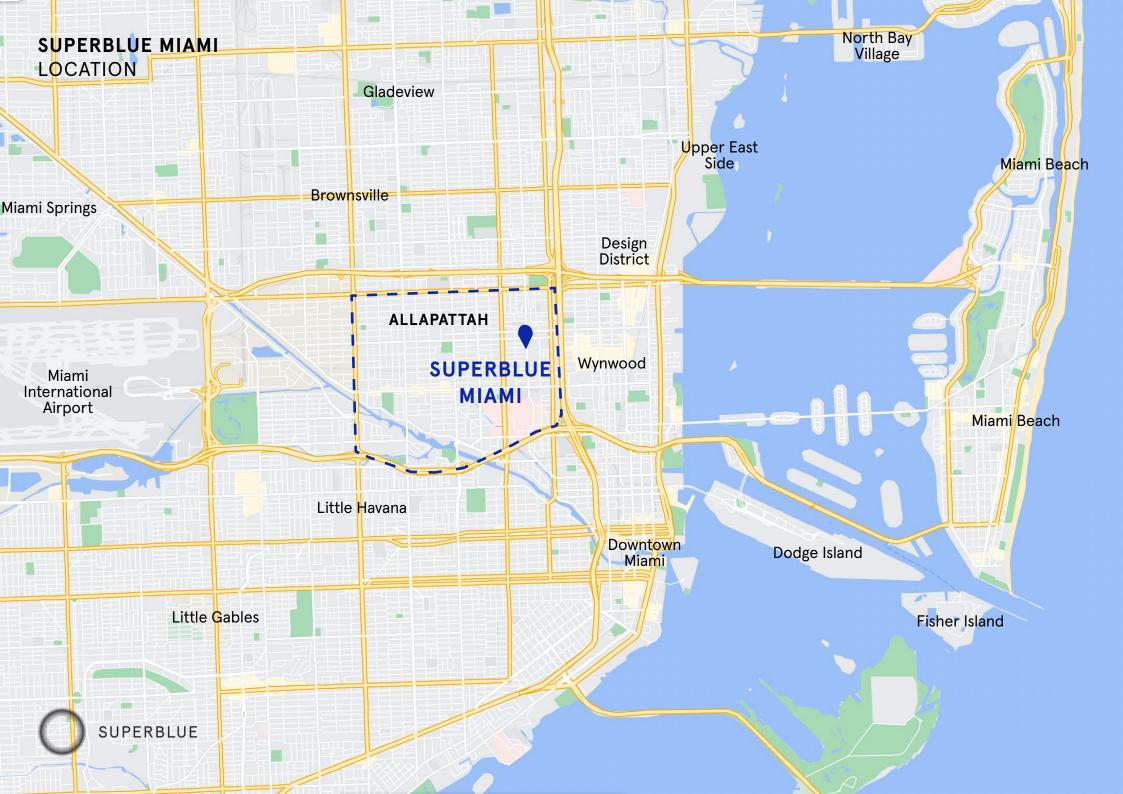
Steensen

James Turrell

teamLab

Leo Villareal

SUPERBLUE MIAMI






SUPERBLUE MIAMI EVERY WALL IS A DOOR



teamLab teamLab (f. 2001, Tokyo, by Toshiyuki Inoko) is an interdisciplinary group of 500 whose collaborative practice navigates the merger of art, technology, design, and the natural world.



Rafael Lozano-Hemmer
Lozano-Hemmer develops
participatory installations
at the intersection of
architecture, technology
and performance art, with
a particular interest in the
history of scientific discovery.



James Turrell
Turrell is a pioneer of the
Light and Space movement of
the 1960s. For over 50 years,
Turrell has worked with light
and space to create artwork
that engages viewers with the
limits of human perception.



Es Devlin

Devlin is known for creating large-scale performative sculptures and environments that fuse music, language, and light. She is a globally renowned artist and stage designer, based in London.



Yinka Ilori
Yinka Ilori is an artist based in
London whose bold, colorful
aesthetic draws on his BritishNigerian cultural heritage to
demonstrate how design can
positively impact architectural
and social landscapes.





SUPERBLUE MIAMIEVERY WALL IS A DOOR













TEAMLABBetween Life and
Non-Life

TEAMLABMassless Clouds
Between Sculpture
and Life

RAFAEL LOZANO-HEMMER Pulse Topology

JAMES TURRELL AKHU

ES DEVLIN Forest of Us

YINKA ILORI Blue Rider Cafe



SENSORY GUIDE

SENSORY GUIDE SENSORY KIT

We have a Sensory kit and guides available for those who may need it. This kit can be collected at the entrance where one of our team will exlpain the contents and use accordingly.

SENSORY GUIDES:

- · Know as you go
- Sensory guide key
- Social story

SENSORY KIT INVENTORY:

- 2 Sensory toys
- Sunglasses
- Emotion cards
- · Assistance cards
- Ear Plugs

Please email andrea@superblue.com if you have any questions





KNOW AS YOU GO

SUPERBLUE MIAMI



PLEASE BE AWARE THAT WE HAVE MANY CHANGES IN LIGHT AND SOUND BETWEEN OUR EXPERIENCES, AND THIS MAY AFFECT PHOTOSENSITIVE GUESTS.



IF YOU HAVE ANY QUESTIONS OR CONCERNS BEFORE, DURING, OR AFTER YOUR VISIT, PLEASE COMMUNICATE WITH OUR GUIDES.



AT ANY POINT DURING YOUR EXPERIENCE, PLEASE FEEL FREE TO UTILIZE OUR SAFE SPACE FOR A QUIET AREA TO RELAX AND RECENTER.

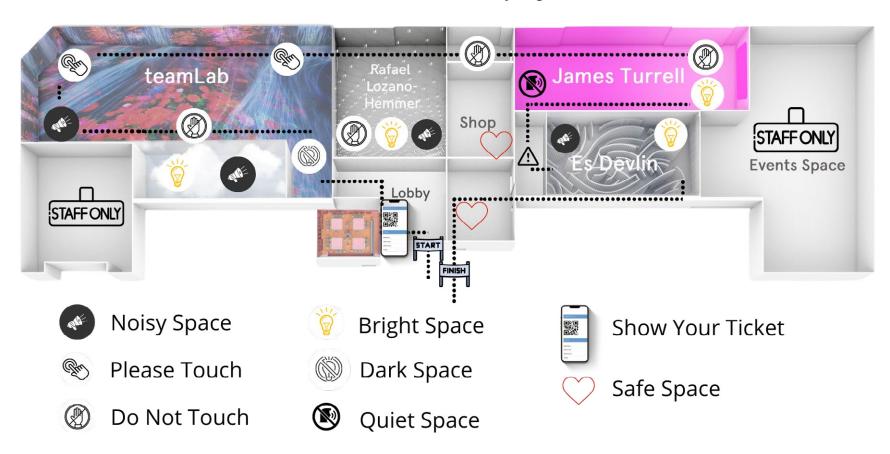


ACCESS AND WAYFINDING SENSORY MAP

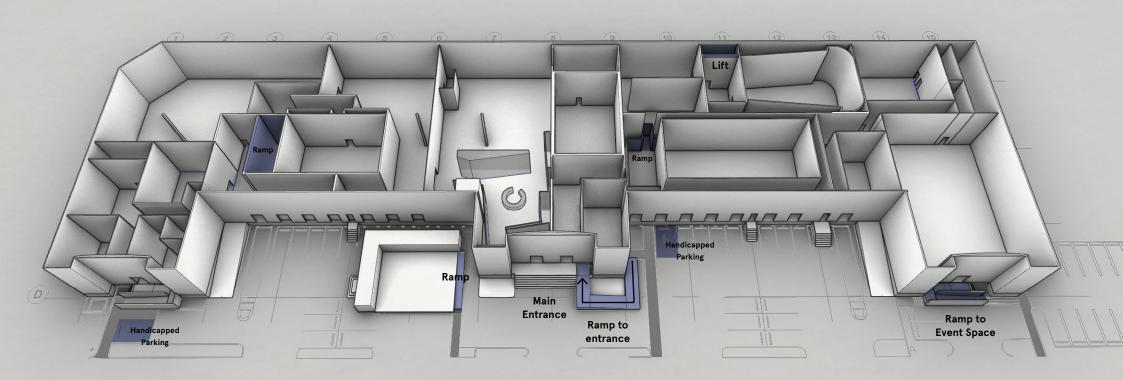
We have identified some spaces within the Experimental Art Center that some should be aware of in their visit. These spaces—some of which are quieter and less crowded and others that are overly stimulating—are indicated in this Sensory Friendly Map.

⚠

<u>Disclaimer</u>: Dramatic changes In light and Imagery will occur. It may not be safe for some people with epilepsy and other conditions with sensitivity to light



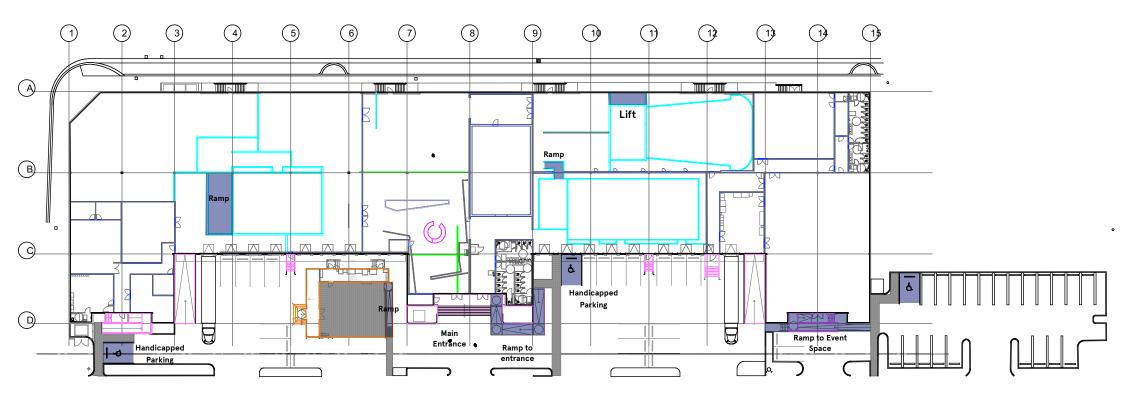






SENSORY GUIDE

ADA, DISIBILITY ACCESS





























































SUPERBLUE MIAMI AUTISM DESIGNATION CEREMONY









