

DEPARTMENT OF PERMITTING, ENVIRONMENT, AND REGULATORY AFFAIRS (RER) BOARD AND CODE ADMINISTRATION DIVISION

# MIAMI-DADE COUNTY PRODUCT CONTROL SECTION

11805 SW 26 Street, Room 208 Miami, Florida 33175-2474 T (786) 315-2590 F (786) 315-2599

#### www.miamidade.gov/economy

#### NOTICE OF ACCEPTANCE (NOA)

M.C.A Clay Roof Tile, Inc. 1985 Sampson Avenue Corona, CA 92789

#### **SCOPE:**

This NOA is being issued under the applicable rules and regulations governing the use of construction materials. The documentation submitted has been reviewed and accepted by Miami-Dade County RER - Product Control Section to be used in Miami Dade County and other areas where allowed by the Authority Having Jurisdiction (AHJ).

This NOA shall not be valid after the expiration date stated below. The Miami-Dade County Product Control Section (In Miami Dade County) and/or the AHJ (in areas other than Miami Dade County) reserve the right to have this product or material tested for quality assurance purposes. If this product or material fails to perform in the accepted manner, the manufacturer will incur the expense of such testing and the AHJ may immediately revoke, modify, or suspend the use of such product or material within their jurisdiction. RER reserves the right to revoke this acceptance, if it is determined by Miami-Dade County Product Control Section that this product or material fails to meet the requirements of the applicable building code.

This product is approved as described herein, and has been designed to comply with the Florida Building Code including the High Velocity Hurricane Zone of the Florida Building Code.

#### **DESCRIPTION:** One Piece "S" Mission Tile

**LABELING:** Each unit shall bear a permanent label with the manufacturer's name or logo, city, state and following statement: "Miami-Dade County Product Control Approved", unless otherwise noted herein.

**RENEWAL** of this NOA shall be considered after a renewal application has been filed and there has been no change in the applicable building code negatively affecting the performance of this product.

**TERMINATION** of this NOA will occur after the expiration date or if there has been a revision or change in the materials, use, and/or manufacture of the product or process. Misuse of this NOA as an endorsement of any product, for sales, advertising or any other purposes shall automatically terminate this NOA. Failure to comply with any section of this NOA shall be cause for termination and removal of NOA.

**ADVERTISEMENT:** The NOA number preceded by the words Miami-Dade County, Florida, and followed by the expiration date may be displayed in advertising literature. If any portion of the NOA is displayed, then it shall be done in its entirety.

**INSPECTION:** A copy of this entire NOA shall be provided to the user by the manufacturer or its distributors and shall be available for inspection at the job site at the request of the Building Official.

This renews NOA# 12-0320.32 and consists of pages 1 through 10.

The submitted documentation was reviewed by *Freddy Semino*.







NOA No.: 17-0515.04 Expiration Date: 07/11/22 Approval Date: 06/22/17 Page 1 of 10

#### ROOFING ASSEMBLY APPROVAL

Category: Roofing
Sub Category: Roofing Tiles

Material: Clay

#### 1. SCOPE

This renews a system using One Piece "S" Mission Tile, as manufactured by M.C.A. Clay Roof Tile, Inc. and described in Section 2 of this Notice of Acceptance. For locations where the pressure requirements, as determined by applicable Building Code does not exceed the design pressure values obtained by calculations in compliance with RAS 127 using the values listed in section 4 herein. The attachment calculations shall be done as a moment based system.

#### 2. PRODUCT DESCRIPTION

Manufactured by		Test	Product
<b>Applicant</b>	<b>Dimensions</b>	<b>Specifications</b>	<u>Description</u>
One Piece "S" Mission Tile	Length: 19" Width: 14½" Thickness: ½" Head-lap min. 3" Exposure max. 16"	TAS 112	High profile clay roof tile for direct deck or battened nail-on, mortar or adhesive set applications.
Trim Pieces	Length: varies Width: varies	TAS 112	Accessory trim, clay roof pieces for use at hips, rakes, ridges and valley terminations.

#### 2.1 Manufacturing Location

**2.1.1.** Corona, CA.

#### 2.2 COMPONENTS OR PRODUCTS MANUFACTURED BY OTHERS

<b>Product</b>	<u>Dimensions</u>	Test Specifications	Product <u>Description</u>	<u>Manufacturer</u>
Tile Nails	0.123 diameter wire bent to a predetermined shape, see detail drawing "B & D"	TAS 114 Appendix E	Stainless Steel	Generic (With current NOA)
Straw Nail	5" long ring shank 0.148" diameter 0.433" head diameter, see detail drawing "B & C"	TAS 114 Appendix E	Stainless Steel	Generic (With current NOA)



NOA No.: 17-0515.04 Expiration Date: 07/11/22 Approval Date: 06/22/17

Page 2 of 10

## 2.2 COMPONENTS OR PRODUCTS MANUFACTURED BY OTHERS

<b>Product</b>	<u>Dimensions</u>	Test Specifications	Product <u>Description</u>	<u>Manufacturer</u>
Wind Clip	0.122" diameter wire bent to for a tile clip, see detail drawing "C"	TAS 114 Appendix E	Stainless Steel	Generic (With current NOA)
Hurricane Clip &	<u>Clips</u>	TAS 114	Corrosion resistant bronze,	Generic
Fasteners	min. ½" width min. 0.062" thick	Appendix E	aluminum, stainless steel, galvanized steel or plastic attachment clips for	(With current NOA)
	Clip Fasteners		supplemental tile attachment.	
	min. 8d x 1 <sup>1</sup> / <sub>4</sub> "		Clips are installed with corrosion resistant roofing nails	
	See detail drawing		compatible with the clip. A	
	"B & C"		hurricane clip is required on all	
			nail-on eave tiles.	

## 2.3 EVIDENCE SUBMITTED

Test AgencyTest IdentifierTest Name/ReportDateSpecialized TestingSTQA50120/RIO-2024-06ASTM C 1167Jan. 2007Ramtech Laboratories, Inc.10477-95/1366Static Uplift Testing TAS 102 A Tile Nail and ScrewNov. 1995	95 95
Ramtech Laboratories, Inc. 10477-95/1366 Static Uplift Testing TAS 102 A Tile Nov. 1995	95 95
	95
Nail and Screw	
Ramtech Laboratories, Inc. 10475-95/1367 Static Uplift Testing TAS 102 5" straw Nov. 1995	)5
nail, wind clip and ring shank nail.	95
Ramtech Laboratories, Inc. 10478-95/1368 Static Uplift Testing TAS 102 2-#8 Nov. 1995	
screws	
Redland Technologies 7161-03 Static Uplift Testing Dec. 1991	1
Appendix III TAS 102	
Redland Technologies 7161-03 Wind Tunnel Testing Dec. 1991	1
Appendix II TAS 108(Nail-On)	
Redland Technologies Letter Dated Aug. 1, 1994 Wind Tunnel Testing Aug. 1994	4
TAS 108(Nail-On)	
Redland Technologies P0631-01 Wind Tunnel Testing July 1994	4
TAS 108(Mortar Set)	
Redland Technologies P0402 Withdrawal Resistance Testing of screw Sept. 1993	13
vs. smooth shank nails	
Redland Technologies 7161-03 Static Uplift Testing Dec. 1991	1
Appendix III TAS 102(A)	
The Center for Applied 94-060B Static Uplift Testing March, 199	94
Engineering, Inc.  TAS 101 (Adhesive Set)	
The Center for Applied 94-084 Static Uplift Testing May 1994	4
Engineering, Inc.  TAS 101 (Mortar Set)	
The Center for Applied Project No. 307025 Wind Driven Rain Oct. 1994	4
Engineering, Inc. Test #MDC-76 TAS 100	



NOA No.: 17-0515.04 Expiration Date: 07/11/22 Approval Date: 06/22/17 Page 3 of 10

#### 3. LIMITATIONS:

- **3.1** Fire classification is not part of this acceptance.
- **3.2** For mortar or adhesive set tile applications, a static field uplift test shall be performed in accordance with TAS 106.
- **3.3** Applicant shall retain the services of a Miami-Dade County Certified Laboratory to perform quarterly test in accordance with TAS 112, appendix 'A'. Such testing shall be submitted to the Building Code Compliance Office for review.
- **3.4** Minimum underlayment shall be in compliance with the applicable Roofing Applications Standards listed section 4.1 herein.
- 3.5 30/90 hot mopped underlayment applications may be installed perpendicular to the roof slope unless stated otherwise by the underlayment material manufacturers published literature.
- **3.6** This acceptance is for wood deck applications. Minimum deck requirements shall be in compliance with applicable building code.
- 3.7 All products listed herein shall have a quality assurance audit accordance with the Florida Building Code and Rule 61G20-3 of the Florida Administrative Code.

#### 4. Installation

- **4.1** One Piece "S" Mission Roofing Tile and its components shall be installed in strict compliance with Roofing Application Standard RAS 118, RAS 119, and RAS 120.
- **4.2** Data For Attachment Calculations

Table 1: Average Weight (W) and Dimensions (I x w )					
Tile Profile	Weight-W (lbf)	Length-I (ft)	Width-w (ft)		
One Piece 'S' Mission Tile	11.04	1.58	1.21		

Table 2: Aerodynamic Multipliers - λ (ft³)						
$\begin{array}{cccc} & & & & & \lambda \ (\text{ft}^3) & & & \lambda \ (\text{ft}^3) & & \\ & \text{Profile} & & \text{Batten Application} & & \text{Direct Deck Application} \end{array}$						
One Piece 'S' Mission Tile	0.33	0.34				

Table 3: Restoring Moments due to Gravity - M <sub>g</sub> (ft-lbf)										
Tile Profile	3":	12"	4":12"		5":12"		6":12"		7":12" or greater	
One Piece 'S' Mission Tile	Battens	Direct Deck	Battens	Direct Deck	Battens	Direct Deck	Battens	Direct Deck	Batten	Direct Deck
IVIISSIOTI TIIC	6.66	7.03	6.54	6.90	6.35	6.70	6.20	6.54	6.00	N/A



NOA No.: 17-0515.04 Expiration Date: 07/11/22 Approval Date: 06/22/17 Page 4 of 10

Table 4: Attachment Resistance Expressed as a Moment - M <sub>f</sub> (ft-lbf) for Nail-On Systems									
Tile Profile	Tile Application	Appro Na		Appr Scr	oved ews		oved ip With:		oved ip With:
		1 nail	2 nails	1 screw	2 screws	1 nail	2 nails	1 nail	2 nails
One Piece "S" Mission Tile	Battens	2.80	7.30	N/A	10.70	19.00	36.60	24.00	41.80
	Direct Deck	6.80	9.20	N/A	11.30	23.10	27.60	29.30	38.10

Data noted in Table 3 is for installation with a 3" tile headlap.

<sup>2</sup> Approved screws are as noted in the 'Trade Names of Products Manufactured by others. Clips on eave tile are not required for this attachment configuration unless the Required Moment of Resistance exceeds the values noted above.

Table 5: Attachment Resistance Expressed as a Moment - M <sub>f</sub> (ft-Ibf) for Nail-On Systems							
Tile Profile	Tile Application	Tile Nail and Screw	Straw Nail Wind Clip and Ring Shank Nail <sup>2</sup>				
One Piece "S" Mission Tile	Direct Deck New Construction/Reroof (min 15/32" plywood)	52.00	56.90				

Data noted in Table 4 is for installation with a 3" tile headlap.

<sup>2</sup> Approved screws, Tile Nail, and Straw Nail are as noted in the 'Trade Names of Products Manufactured by Others and 'Profile Drawings' sections of this Approval. Clips on eave tile are not required for this attachment configuration unless the Required Moment of Resistance exceeds the values noted above.

Table 5: Attachment Resistance Expressed as a Moment - M <sub>f</sub> (ft-lbf) for Mortar or Adhesive Set Systems						
Tile Application	Attachment Resistance					
Mortar Set <sup>3</sup>	24.50					
Adhesive Set <sup>4</sup>	66.50					
	Tile Application Mortar Set <sup>3</sup>					

<sup>4</sup> Large paddy placement weight 63 grams of 3M<sup>TM</sup> 2-Component Foam Roof Tile Adhesive AH-160.



NOA No.: 17-0515.04 Expiration Date: 07/11/22 Approval Date: 06/22/17

Page 5 of 10

#### 5. **LABELING**

5.1 All tiles shall bear the imprint or identifiable marking of the manufacturer's name or logo as detailed below, or following statement: "Miami-Dade County Product Control Approved".



LABEL FOR MCA'S ONE PIECE "S" MISSION TILE (LOCATED ON THE TOP SIDE OF TILE)

#### **BUILDING PERMIT REQUIREMENTS: 6.**

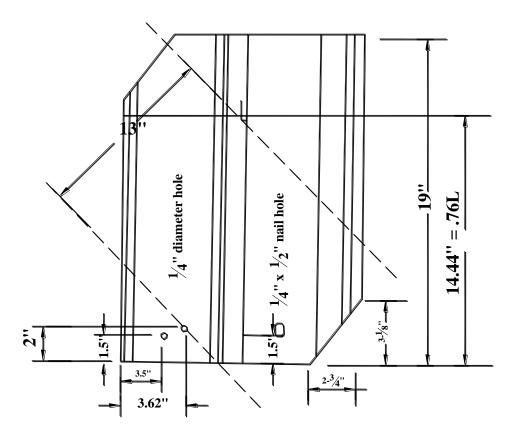
- **6.1** Application for building permit shall be accompanied by copies of the following:
  - **6.1.1** This Notice of Acceptance.
  - **6.1.2** Any other documents required by Building Official or Applicable building code in order to properly evaluate the installation of this system.

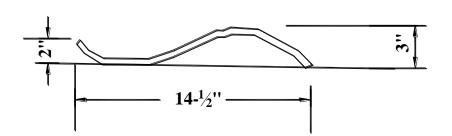


NOA No.: 17-0515.04 Expiration Date: 07/11/22 Approval Date: 06/22/17

Page 6 of 10

## PROFILE DRAWING





M.C.A. ONE PIECE "S" MISSION TILE

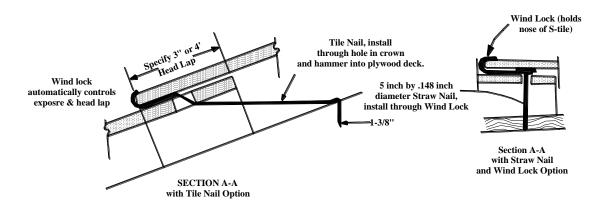
M.C.A. ONE PIECE 'S' MISSION TILE

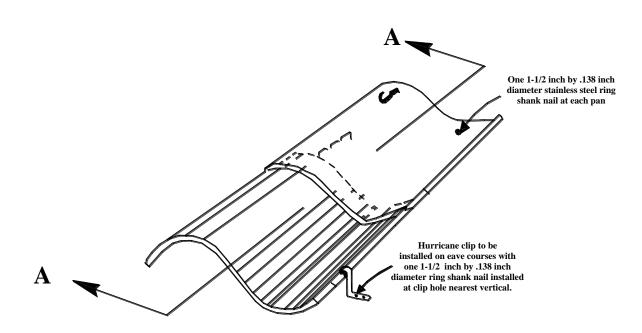


NOA No.: 17-0515.04 **Expiration Date: 07/11/22** Approval Date: 06/22/17

Page 7 of 10

# PROFILE DRAWING "B"





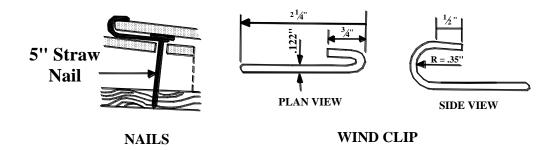
#### APPROVED SCREW FOR SCREW DATA IN TABLE 4

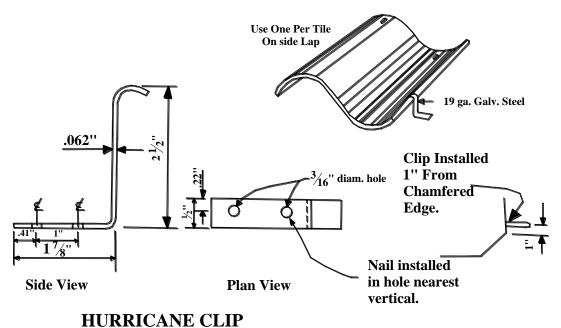


NOA No.: 17-0515.04 Expiration Date: 07/11/22 Approval Date: 06/22/17

Page 8 of 10

## PROFILE DRAWING "C"





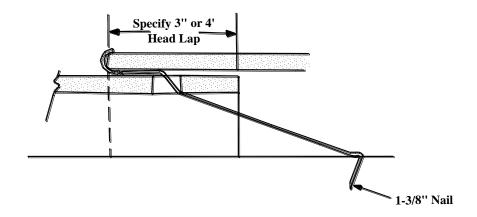
## APPROVED SCREW FOR SCREW DATA IN TABLE 3 & 4

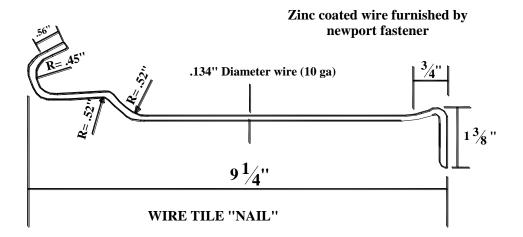


NOA No.: 17-0515.04 **Expiration Date: 07/11/22** Approval Date: 06/22/17

Page 9 of 10

## PROFILE DRAWING "D"





# APPROVED TILE NAIL DATA IN TABLE 4 END OF THIS ACCEPTANCE



NOA No.: 17-0515.04 **Expiration Date: 07/11/22** Approval Date: 06/22/17

Page 10 of 10