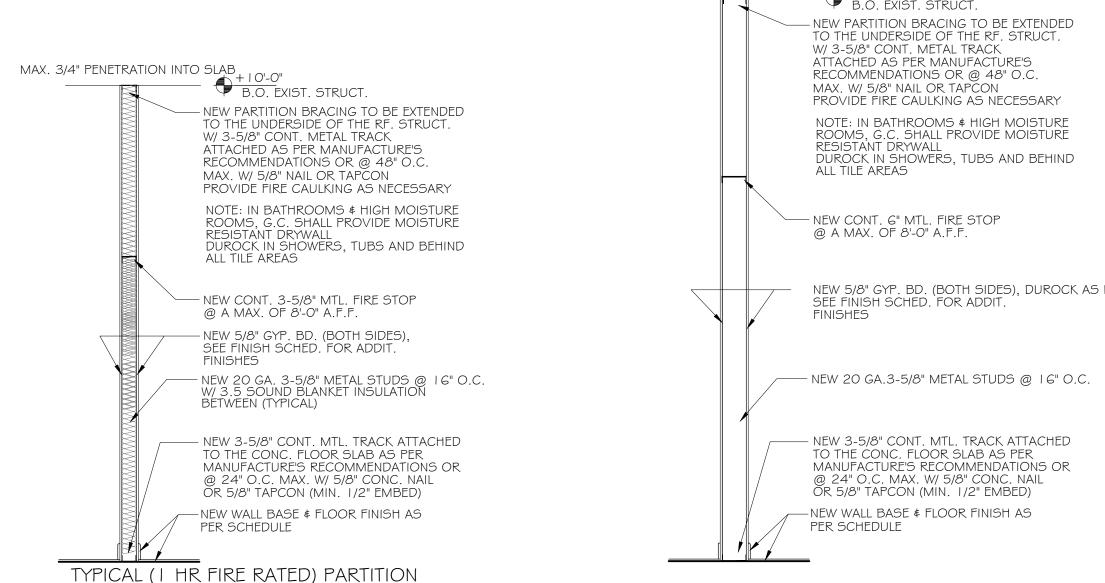
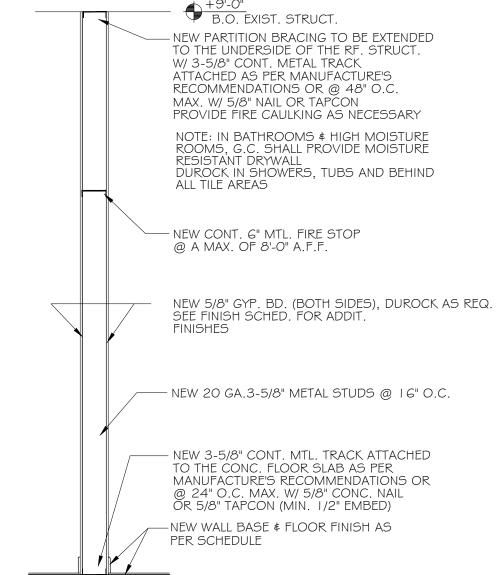
## MAX. 3/4" PENETRATION INTO SLAB



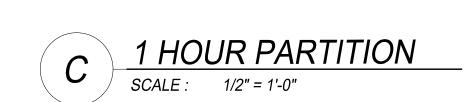




TYPICAL (NON-FIRE RATED) PLUMBING PARTITION

PLUMBING PARTITION

1/2" = 1'-0"



(U.L. ASSEMBLY #4 | 9)

+9'-0"
UNDERSIDE OF STRUCTURE

A MAX. OF 8'-0" A.F.F. (FIELD VERIFY)

- NEW 3 1/2" BATT SOUND ATTENUATING

NOTE: IN BATHROOMS \$ HIGH MOISTURE

ROOMS, G.C. SHALL PROVIDE MOISTURE RESISTANT DRYWALL

DUROCK IN SHOWERS, TUBS AND BEHIND

TYPE X WALL BOARD (EXTRA LAYER)

-NEW WALL BASE & FLOOR FINISH AS

18 GUAGE AT 16" ON CENTER

INSULATION

ALL TILE AREAS

I HOUR FIRE RATED ASSEMBLY


FOR ALL EXISTING CHASE & DEMISING WALLS

-NEW 5/8" TYPE "X" GYP. BD. WALL FINISH (BOTH

SIDES) SEE FINISH SCHEDULE FOR ADDITIONAL

— 3-5/8" METAL STUDS ON TOP AND BOTTOM TRACKS

- NEW 5/8" FIRE BLOC GYP.BOARD SOUND INSULATION





## WALL & PARTITION NOTES

WISE NOTED

- I. ALL PARTITIONS \$ WALLS SHALL BE CONSTRUCTED FULL HEIGHT FROM TOP OF SLAB TO BOTTOM OF STRUCTURE OR FIRE RATED SOFFIT UNLESS SPECIFICALLY NOTED OTHERWISE
- 2. PROVIDE CONTINUOUS CAULKING BEAD AT BOTH SIDES OF TOP \$ BOTTOM AND SIDES OF ALL PARTITIONS
- 3. SEE FINISH SCHEDULE FOR FINISH AND BASE REQUIREMENTS 4. FIRE STOP ALL PENETRATIONS THROUGH FIRE RATED PARTITIONS
- AND WALLS. REFER TO DETAILS ABOVE. 5. EXTEND STRUCTURE OF ALL NEW WALLS TO DECK, UNLESS OTHER-
- 6. PROVIDE 3-5/8" MTL. STUDS LATERAL BRACING @ 4'-0" O.C. AT ALL WALLS WHICH DO NOT EXTEND TO THE UNDERSIDE OF STRUCTURE OR SOFFIT. USE 7/16" FRAMING SCREWS \$ 5/8" SCREWS AS REQUIRED. PROVIDE MIN. 5/8" EMBEDMENT IF
- ANCHORING TO CONCRETE 7. ALL STUDS SHALL BE "C" STUDS AND A MINIMUM OF 20 GAUGE UNLESS OTHERWISE NOTED
- 8. AT WALL HUNG PLUMBING FIXTURES & CABINETS, STUDS SHALL BE A MINIMUM OF 20 GAUGE STUDS
- 9. PROVIDE ALL NECESSARY BLOCKING FOR GRAB BARS,
- ACCESSORIES, PLUMBING FIXTURES, RAILING, ETC. 10. PROVIDE DUROCK AT ALL SHOWERS, TUBS AND LOCATIONS
- SCHEDULED FOR NEW TILE FINISH (SEE FINISH SCHEDULE) I I . ALL PARTITIONS SHALL HAVE A CONTINUOUS FIRE STOP MAXIMUM
- HEIGHT OF 8'-0" A.F.F. 12. ALL WORK TO CONFORM TO FBC \$ MANUFACTURER RECOMMEND-
- ATIONS 13. LABEL ALL SMOKE AND FIRE RATED WALLS WITH STENCILED 4" HIGH LETTERING, COLOR: SAFETY RED, PER STANDARD BUILDING

CODE 702.15 SAMPLE TEXT: "I HOUR FIRE WALL". PLACE LABEL

- ABOVE CEILING LINE ON BOTH SIDES OF THE PARTITION. 14. 2"x4" WOOD STUDS ARE AN ACCEPTABLE SUBSTITUTE FOR METAL STUDS. ALL WOOD STUDS IN CONTACT WITH CONCRETE SHALL BE PRESSURE TREATED.
- 15. PAINT ALL WALLS 9'-0" AND ABOVE IN FLAT BLACK TO UNDERSIDE OF ROOF STRUCTURE.
- 16. ALL WALLS IN SHOWERS AND WET AREA SHALL HAVE DUROCK OR CEMENT BOARD AT FULL HEIGHT OF WALL.
- 17. PROVIDE SOUND INSULATION AT UNIT SEPERATION WALLS IN COMPLIANCE WITH FBC 1207 STC SHALL BE NOT LESS THAN 50.

747 4th Street

CLIENT:

Interior Renovations

747 4th Street Miami Beach, FL 33139 Folio: 02-4203-009-3050



MIAMI, FL 33131 Tel: 786.218.5335

License #AA 26002467 WWW.CASTELLANOSDESIGN.COM

No. DATE ISSUED / REVISED

1 29 AUG/16 SCHEMATIC DESIGN 2 1 SEP/16 DESIGN REVISION - 1

3 14 SEP/16 DESIGN REVISION - 2


4 30 SEP/16 CONSTRUCTION DOCUMENTS 5 15 NOV/16 CLIENT REVISION

6 05 DEC/16 PERMITTING REVISION - 1

7 03 FEB/17 PERMITTING REVISION - 2

8 14 MAR/17 PERMITTING REVISION - 3

ALL DRAWN AND WRITTEN MATERIAL CONTAINED HEREIN IS THE SOLE PROPERTY OF CASTELLANOS DESIGN STUDIO, LLC. AND MAY NOT BE DUPLICATED, PUBLISHED, DISCLOSED OR USED WITHOUT EXPRESS WRITTEN CONSENT OF CASTELLANOS DESIGN STUDIO, LLC. THE DRAWINGS ARE SCOPE DOCUMENTS WHICH INDICATE THE GENERAL SCOPE OF WORK, AND SUCH, DO NOT NECESSARILY DESCRIBE ALL WORK REQUIRED FOR THE FULL PERFORMANCE AND COMPLETION OF THE WORK. GENERAL CONTRACTOR IS TO FURNISH AND INSTALL ALL ITEMS REQUIRED FOR THE PROPER COMPLETION OF ITS WORK WITHOUT ADJUSTMENT TO THE CONTRACT AMOUNT UNLESS SCOPE OF WORK CHANGES FROM THAT INDICATED ON THE DRAWINGS. IN THE EVENT OF A CONFLICT WITHIN OR AMONG THE CONTRACT DOCUMENTS, THAT DOCUMENT PLACING THE GREATEST BURDEN UPON GENERAL CONTRACTOR SHALL GOVERN. THE GENERAL CONTRACTOR SHALL CAREFULLY STUDY AND COMPARE ALL DRAWINGS, REPORTING ANY ERROR, INCONSISTENCY OR OMISSION HE MAY DISCOVER AND REPORT TO CDS AND IN NO CASE SHALL PROCEED IN UNCERTAINTY.



FLORIDA ARCHITECT LICENSE AR 96133 PROJECT NO: 2016-18

**PARTITION TYPES** 

CHECKED BY: WC | SHEET NO:

DRAWN BY: AA © 2016 BY CDS

